# Photonics: Industry Overview 2001

Update of the 1998 International Photonics Benchmarking Mission Report

Prepared by the Australian Electrical and Electronic Manufacturers' Association Ltd (AEEMA). AEEMA acknowledges the contribution of the Department of Industry, Tourism and Resources towards the production of this report.

#### **Emerging Industries Occasional Paper No 14**

#### January 2002

This paper is issued for discussion and information purposes only. The views expressed do not necessarily reflect the views of the Australian Government or the Department of Industry, Tourism and Resources.

Copyright in ABS Data resides with the Commonwealth of Australia.

## THIS REPORT IS PART OF A SERIES OF EMERGING INDUSTRIES OCCASIONAL PAPERS. THE PAPERS CURRENTLY AVAILABLE IN THIS SERIES ARE:

Emerging Industries Occasional Paper 1	Emerging Industries & Technologies Forum - Report of Proceedings, Canberra, 17 August 1999
Emerging Industries Occasional Paper 2	Enabling Technologies for Australian Industry - A Pilot Study, November 1999
Emerging Industries Occasional Paper 3	A Study of Government R&D Expenditure by Sector and Technology, December 1999
Emerging Industries Occasional Paper 4	World Wide Work: Globally Distributed Expert Business Services, October 2000
Emerging Industries Occasional Paper 5	Skills Needs of Emerging Industries, October 2000
Emerging Industries Occasional Paper 6	Environment Management Industry Showcasing "Being heard above the crowd", December 2000
Emerging Industries Occasional Paper 7	Titanium Metal - a market analysis, February 2001
Emerging Industries Occasional Paper 8	A study of the USA and Canadian Flower Markets, March 2001
Emerging Industries Occasional Paper 9	Investing in Emerging Opportunities, Emerging Industries Forum 2000 Report of Proceedings, Canberra, October 2000
Emerging Industries Occasional Paper 10	National Youth Entrepreneurship Attitude Survey, May 2001
Emerging Industries Occasional Paper 11	Environment Industry Cluster Development - the South Australian Experience, May 2001
Emerging Industries Occasional Paper 12	Impact of High Performance Computing Technologies on Australian Industry, August 2001
Emerging Industries Occasional Paper 13	Technology Planning for Business Competitiveness: A Guide to Developing Technology Roadmaps, August 2001

Copies of these papers are available from the Services and Emerging Industries Unit of the Department of Industry, Tourism and Resources, GPO Box 9839, Canberra ACT 2601 or e-mail: EmergingIndustries@industry.gov.au

Copies will also be available through ITR's web site at www.industry.gov.au

© Commonwealth of Australia (2002)

ISR 2001/198

ISBN 0 642 72 196

This work is copyright. Apart from any use as permitted under the Copyright Act 1968, no part may be reproduced by any process without the prior written permission of the Commonwealth available through AusInfo. Requests and inquiries concerning reproduction and rights should be addressed to the Manager, Legislative Services, AusInfo, GPO Box 1920, Canberra ACT 2601.

The views expressed in this publication are those of the authors and are not attributable to the Department of Industry, Tourism and Resources or other government departments.

# Contents

## Contents

1.	Introduction	1		
2.	Equity market issues	3		
3.	Mainstream trends revisited	5		
	Internet growth	5		
	IP over WDM	5		
	DWDM MANs and WDM/plastic fibre LANs	6		
	All-optical packet switching	6		
	Mixed media fibre to the curb (FTTC)	6		
	Optical interconnects	7		
4.	The Australian industry	8		
5۰	Environment	11		
	Employee share option plans (ESOPs)	12		
	Competitive Pre-Seed Fund	12		
	ICT Centre of Excellence	12		
	Major National Research Facilities (MNRF) Program	12		
	Cluster networks	12		
	Electronics industry Action Agenda	12		
6.	Conclusions: Emerging issues and trends	13		
	Going the 'last mile'	13		
	Research funding and personnel	15		
	Skills and employment	16		
	Packaging	18		
7.	Acknowledgements	19		
8.	Appendices	19		
Su	pendix A rvey form sent to participants in e Australian photonics industry.	20		
Appendix B 22 Survey data analysis.				
Appendix C 23 Photonics in Australia: 1998 International Photonics Benchmarking Mission (abridged report).				

## **List of Figures**

<b>Figure 1.</b> Relationship between various elements of the photonics industry.	2
<b>Figure 2.</b> Employment in surveyed photonics companies in Australia.	9
<b>Figure 3.</b> Tertiary education qualifications in photonics in companies surveyed.	9
<b>Figure 4.</b> Photonics revenues of companies surveyed.	10
<b>Figure 5.</b> Export revenues of surveyed companies from photonics.	10

## List of Tables

Table 1.	
Global consumption of particular photonics components.	7
Table 2.	
New optoelectronic product opportunities.	7
Table 3.	
Photonics qualifications data from unpublished Tekhne survey, 2000.	17

# Introduction

## 1. Introduction

The 1998 publication, *Photonics in Australia: International Benchmarking Mission Final Report* (an abridged version of which is incorporated in this publication, see *Appendix C*) was an important document which benchmarked Australia's photonics technologies and industry position relative to international activities, and highlighted emerging opportunities in the photonics industry.

The Australian Photonics Forum, a partner forum of the Australian Electrical and Electronic Manufacturers' Association Ltd (AEEMA), decided that the report should be updated and research carried out to examine the present state of the industry, and to identify what changes had occurred in the local market against the backdrop of quite dramatic fluctuations in the global photonics markets.

This updated document will provide an important starting point for those interested in seeing past the 'hype' and hyperbole that has been associated with this relatively new industry, and learning more about particular trends and opportunities that may exist for companies ready and willing to take the risk. It will also form an important reference document for those already familiar with the Australian photonics industry, providing valuable statistics on revenue, employment, exports and skill profiles.

The Australian Photonics Forum is committed to updating this information regularly - an important activity for an industry where six months can witness enormous changes. The Forum was established under the auspices of AEEMA and is chaired by The Hon Tony Staley. It aims to promote the development of a technologically advanced and viable photonics industry in Australia, and to position Australia internationally as a leading supplier of photonics technology and applications. This will be accomplished by providing a specific focus on those factors crucial to the domestic and international growth of the Australian photonics industry.

Australia has well-developed resources in the photonics industry, including internationally recognised research skills and a number of component and system developers. It is essential that photonics be seen as a key enabling technology of the information and communications technologies (ICT) industries. The Forum will encourage greater industry collaboration and communication, and will assist the growth of the industry and maximisation of market opportunities. Strong linkages with multinational companies would provide access to overseas markets and new research and development centres.

#### WHAT IS PHOTONICS?

A beam of light is both a wave form and a stream of particles called photons. Visible light forms part of the electromagnetic spectrum lying between short-wave radiation such as x-rays and long-wave radiation such as infrared and microwave. Photonics is the control, manipulation, transfer and storage of energy and information using photons. Light's waveform and its ability to be transmitted at a range of frequencies provides the means of carrying multiple packages of information simultaneously. Photons can carry more information much faster than electrons. Information can be transmitted across a huge bandwidth of wavelength frequencies simultaneously. This is called dense wavelength division multiplexing (DWDM). As a key enabling technology, photonics underpins the communications revolution, with a myriad of applications in areas of telecommunications, diagnostic equipment and sensing devices.

The 1998 publication *Photonics in Australia: International Benchmarking Mission Final Report* (hereafter referred to as the 1998 report) identified six mainstream IT&T trends that provided the greatest opportunities for development of the photonics industry. These were:

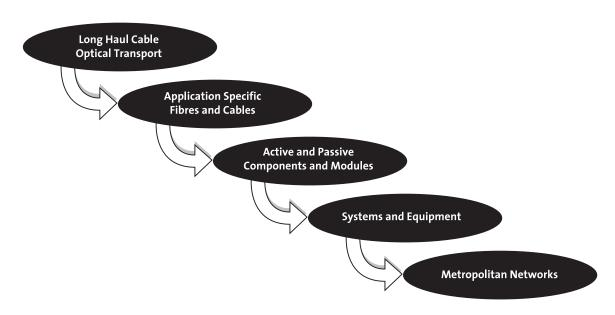
- Internet growth
- Internet protocol (IP) packets over wave division multiplexers (WDMs)
- Dense wavelength division multiplex (DWDM) metropolitan area networks (MANs) and WDM/plastic fibre local area networks (LANs)
- 100Gb/s all-optical packet switching
- Mixed media fibre to the curb (FTTC)
- Optical interconnects

Reflecting on the 1998 report three years after its completion, co-author Ross Halgren believes events have unfolded in line with what the report had suggested were likely. After the 1998 report had been written, he joined Redfern Broadband Networks (RBN), a start-up company targeting the metropolitan area network and access network markets - a demonstration of his faith in the quality of the research!

In the period since the 1998 report's completion, however, the world's leading photonics companies have had a more tumultuous time on equity markets than anyone could have imagined.

#### Figure 1. Relationship between various elements of the photonics industry.

(Source: The skills needs of emerging industries: A case study of the companies established by the Australian Photonics CRC. TAFE NSW Industry Partnership Centre, 2001)



# Equity

## 2. Equity Market Issues

The two years to mid-2001 saw extraordinary growth followed by equally spectacular falls in the values of publicly listed telecommunications and optics-based networking companies around the world. As these events have raised questions about the fundamental direction of the global photonics industry, they require some discussion.

The rapid rise in these companies' stock prices took place in the environment of a boom in high-tech company valuation of historic proportions. The Nasdaq index rose to a peak of over 5000 points in March 2000. From there it fell in a series of collapses to under 2000 in early 2001, before continuing to below 1700 points in mid-2001.

Much of the rise and fall was driven by unrestrained enthusiasm followed by wholesale abandonment of Internet companies. But there was a subsequent round of falls in equity prices caused by the slowdown in the international economy, in some countries to the point of recession. International markets were further shaken by the 11 September attack on the World Trade Center in New York.

To a large extent, infrastructure organisations such as telecommunications companies rode on the back of the fortunes of these stocks. When the market for Internet companies collapsed, investors initially fled to infrastructure companies as a "safe haven". By late 2000, however, the price of these companies was also in freefall.

This was particularly the case in the US, where a number of factors peculiar to that market were at play.

During the late 1990s in the US, new telecommunications providers - called competitive local exchange carriers (CLECs) - in the local access markets and long-distance carriers such as Qwest, emerged in competition with incumbent carriers. These new competitors invested in new optical networks and Internet technologies. The incumbent carriers were struggling to upgrade their own networks to accommodate the rapid growth in data traffic across networks designed to carry voice communications. They were also confronted with the need to balance the growth in low-margin data traffic against their traditional high-margin voice traffic business. From 1996 to 2000, more than US\$350 billion was invested in capital by US phone companies because of this highpressure competitive environment (*Fortune, Nov 27 2000*).

But the decline in investment in dot-com businesses has punctured the more wildly enthusiastic projections for growth in data traffic, and the number of dot-com companies demanding network access for high volumes of data has declined markedly.

These events combined to severely shake confidence in the telecommunications and networking industries, and the values of the leading communications equipment building companies in the world have crashed.

JDS Uniphase fell from a 52-week high of US\$140 to a low of US\$6, Nortel US\$89 to US\$5.30 and Cisco from US\$70 to US\$13.18. Lucent Technologies, which had briefly been the subject of a possible takeover by Alcatel (whose own price had fallen from a high of US\$78.62 to a low of US\$12.29) fell from US\$63 to US\$5.04.

All these prices were lows prior to the destruction of the World Trade Center in New York, which further shook market confidence.

The leading US companies were more exposed to the US marketplace, which turned out to be in a boom/bust cycle initially more severe than other economies. The Internet sector led the US high-tech sector down, in turn contributing to a general decline in the US economy. The US led the rest of world down, and the result was three waves of declines in photonics equity prices.

Nonetheless, analysts were predicting a steadier ride in Europe than in the US. Market research company Friedman, Billings, Ramsey & Co estimated that capital spending by US telcos leapt by 50 per cent to \$100 million in 2000. It predicted a fall of 10 per cent in 2001, but a return to solid growth of eight per cent by 2003.

International Data Corp predicted that by comparison, spending in Europe would increase by about nine per cent in 2001. (Lucent, Nortel, and Cisco rely on the US for approximately half of their sales, compared to Alcatel's 30 per cent.) Companies were not helped by pursuing strategies that left them more reliant than ever on continuing strong market growth in telecommunications capital investment.

For example Cisco, which entered the telecommunications equipment market from its traditional business supplying corporate data networking equipment, found itself too exposed to the new networking companies that emerged in the US. It also aggressively employed vendor-financing programs to help drive these sales, which left it exposed to the most affected end of the telecommunications market fall in the US (*Cisco Fractures its Own Fairy Tale, Fortune, 14 May, 2000*).

Lucent, too, pursued a strategy that critics have questioned in retrospect. It was accused of failing to develop cutting edge products in recent years, and of being too aggressive in financing acquisitions of its products by its customers (*Lucent's Dark Days, Business Week, 7 May 2001*). For example, both Cisco and Lucent had owed large sums to emerging carrier Winstar, which declared bankruptcy in April 2001.

In combination, these data suggest that examining the individual woes of corporations that have been among the leading lights of the photonics revolution might create a temptation to overstate the changes in the marketplace in the short term, and provide little insight into what, if any, has changed in medium- to long-term trends.

What has this meant for the core trend assumptions of the 1998 report?

## Mainstream Trends

### 3. Mainstream Trends Revisited

#### Internet growth.

At the same time as dot-com companies were literally disappearing off the Internet, broadband penetration into US households was outstripping analysts' forecasts. *Telecommunications Reports International* reported that in the first quarter of 2001, seven million US households had broadband access through cable modem or digital subscriber line (DSL). That represented a 165 per cent increase in a year - millions more households than most analysts had predicted.

One of the phenomena driving this increase has been the popularisation of peer-to-peer applications, most notably by Napster. Legal issues aside, Napster moved from a college campus fad to a mainstream consumer program, encouraging people to use and expect high-bandwidth, always-on Internet connectivity.

Figures from the Australian Bureau of Statistics (ABS) indicate the number of Internet subscribers in Australia continues to increase. At the end of September quarter 2001 there were 603 ISPs in Australia supplying Internet access services to 4.3 million active subscribers. According to the ABS Internet Activity Summary, the number of subscribers increased by 2.2 per cent (92,000) compared with the June quarter.

#### IP over WDM.

Analysts are divided about the impact of the market conditions on the uptake of IP over wave division multiplexing (WDM) at the expense of SDH and ATM networks and products. Some (for example CIBC World Markets) predict that the telecommunications carrier equivalent of Southwest Airlines, with a fundamentally cheaper cost base made possible by IP over WDM, needs to emerge to break the investment drought in these types of networks. But they do not believe this 'revolution' will emerge until 2002-03. Nonetheless, when this happens, they expect an explosion in data traffic and great opportunities for equipment suppliers.

#### DWDM MANs and WDM/plastic fibre LANs.

The outlook for optics networking industries described by many analysts remains very strong, despite the slowing growth in telecommunications spending described above. Insight Research Corp predicted that total optical networking equipment revenues would more than double from US\$30 billion in 2001 to over US\$70 billion in 2006. IDC estimates that over the period 2001 to 2005, dense wave division multiplexing (DWDM) equipment revenue alone will almost triple, from US\$13 billion to US\$37 billion.

These predictions demonstrate strong consumer demand even before the 'last mile' technology bottleneck has been overcome - and suggest that the assumptions of the 1998 report about market drivers look as though they will continue to be borne out, despite the remarkable peak and trough in the market since it was written.

#### All-optical packet switching.

Optical switches route information in the form of light instead of converting it to electrons as most current switches do. According to a white paper by Agilent Technologies, *Alloptical switching: the next generation of communications*, all-optical elements will eliminate costly optical-electricaloptical (OEO) conversions and bottlenecks, and reduce networks operation costs by simplifying the network. As the all-optical layer becomes dominant, optical cross-connects, optical add/drop multiplexers and optical protection switches will be at the heart of every next-generation telecommunications network.

According to a paper by Sycamore Networks, which has installed intelligent optical switches in various configurations throughout Japan, intelligent optical switching solutions promise to address the problem of network scaling and end-to-end bandwidth provisioning at the optical layer, while enabling service providers to derive the most efficient use of their optical capital.

#### Mixed media fibre to the curb (FTTC).

Deployment of fibre to the curb (FTTC)/fibre to the home (FTTH) projects has slowed since the market downturn because of the huge up-front capital expense involved. Some projects to deliver broadband in Australia, such as TransACT in the ACT using VDSL, are continuing, but most activity is overseas. Although the 1998 report's observation that a mix of media would be deployed in the access market appear to be holding true so far, some analysts see evidence of change in the conditions preventing FTTH from accelerating.

According to CIBC World Market's *Telecom Equipment* report (10 Sept 2001), lower component costs and new splicing and trenching techniques have resulted in significant reductions in the cost of deploying FTTH. For example, the cost of some components has fallen by as much as 50 per cent, according to the report. The report states that other costs associated with laying fibre to homes, such as new trenching techniques to install fibre more cheaply, are also being reduced.

The report says that at the same time, DSL technologies deployed in the US have not proved able to deliver sufficient bandwidth to provide consumers with what it calls the "triple-play" of voice, data and video. It sees this as pushing consumers towards FTTH at the same time as FTTH technology prices are falling rapidly.

What technologies will finally overcome the 'last mile' issues is still an open question, but efforts to take fibre to the home do have the support of some serious analysts.

Table 1. Global consumption of particular photonics components. All figures are in US dollars.

COMPONENTS	2000	2001	2005	2009	2010
Dense wave division multiplexing (DWDM) components			\$10 bn	\$34.6 bn	
Electronically controlled variable optical attenuators (EVOAs) <sup>1</sup>	\$219.7 m				\$7.2 bn
Optoelectronic application specific integrated circuits (ASICs)	\$1.32 bn		\$8.3 bn		
Optical fibre amplifiers	\$2.65 bn		\$3.4 bn		
Semiconductor optical amplifiers (SOAs)	\$48 m		\$260 m		
Optoelectronic and fibre optic component packages <sup>2</sup>	\$407 m		\$1.12 bn		
Specialty optical fibre	\$239 m				\$4.38 bn
Fibre optic couplers		\$602 m	\$1.18 bn		\$2.8 bn

In the year 2000, EVOA array devices represented a market share of two per cent, or US\$4 million, versus single pigtail devices. EVOA arrays will take over the market lead in 2006, with a global consumption value of US\$900 million or 58 per cent. By 2010, EVOA array devices will hold an 80 per cent relative market share, or US\$5,76 billion.

<sup>2</sup> Standard packages (including TO can, butterfly and others) represented 42 per cent of 2000 consumption at US\$171 million, growing to US\$437 million or a 39 per cent value share in 2005.

Source: ElectroniCast 2001

#### **Optical interconnects.**

According to a paper by David A B Miller, *Rationale and challenges for optical interconnects to electronic chips*, due to be published in a special issue of Proceedings of the IEEE, optics could solve many physical problems of interconnects, including precise clock distribution, system synchronisation, bandwidth and density of long interconnections, and reduction of power dissipation. Optics could relieve a broad range of design problems, such as cross-talk, voltage isolation, wave reflection, impedance matching, and pin inductance.

According to Miller, although much sophisticated optical and optoelectronic technology has been developed for longdistance communications, the requirements of dense interconnects are substantially different. The main problems for optical interconnect are that the technology is still immature and costly, and the systems that could take the most advantage of optics are more likely to have different architectures than those that are currently optimised around the strengths and weaknesses of electrical interconnects. Optical components will be a US\$24 billion market in 2004.

Source: RHK 2000

## Table 2. New optoelectronic product opportunities. All figures are in US dollars.

Product Group	2004 Sales (US\$ bn)	2000-2004 Compound Annual Growth Rate (CAGR)
Interleavers	\$0.16	51 per cent
L-Band components	\$0.45	60 per cent
Raman components	\$0.59	198 per cent
Tunable lasers	\$0.96	361 per cent
40 Gb/s actives	\$1.45	198 per cent
Next generation	\$4.08	220 per cent

Source: RHK 2000

# Industry

## 4. The Australian Industry

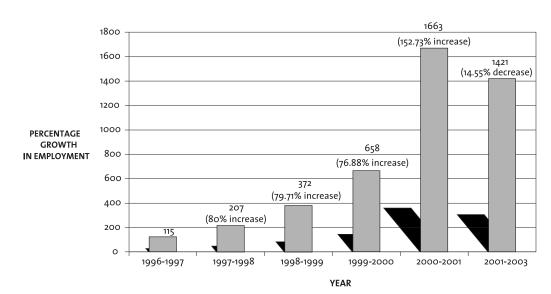
This is the context in which the Australian Photonics Forum conducted a survey of participants in the photonics industry in Australia to obtain a quantitative picture of its state and future growth prospects.

More than 350 survey forms were sent to companies that were identified as having some relationship to the photonics industry. It should be noted, however, that many of those companies were only associated with the photonics industry, for example investment organisations with an interest in photonics-related companies.

Responses were received from 39 businesses. Although the sample is large enough to provide a useful picture of the expectations and experiences of a large proportion of the Australian photonics industry, caution should be exercised when extrapolating industry-wide conclusions.

One fact illustrated by the respondents' answers is the dramatic growth in employment since 1998. They reported a combined workforce of 1663 people in 2000-01 - an increase of more than 700 per cent from the 207 people they employed in 1997-98 (see *Figure 2*). This places the impact of the dramatic decline in the telecommunications market in perspective. The respondents projected that their total employment in 2001-02 would fall by 14.55 per cent to 1421 — a significant decline, but a fraction of the increase since 1997-98.

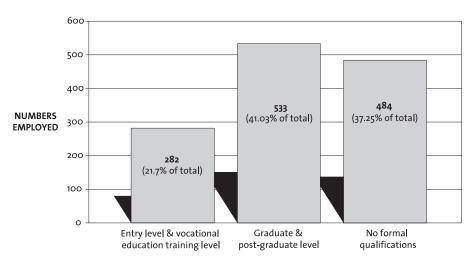
Figure 2. Employment in surveyed photonics companies in Australia.



EMPLOYMENT IN SURVEYED PHOTONICS COMPANIES IN AUSTRALIA

The profile of people employed in the respondent companies also shows the quality of jobs in the photonics industry. Graduate and post-graduate educated people make up the largest proportion of people employed in the companies, at more than 41 per cent. Almost 22 per cent have entry level or vocational education training level education, and 37.25 per cent have no formal qualifications (see *Figure 3*).

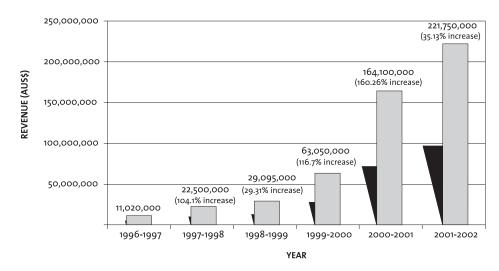
#### Figure 3. Tertiary education qualifications in photonics in companies surveyed.



#### TERTIARY EDUCATION QUALIFICATIONS IN PHOTONICS

Remarkably, revenue projections by the respondents for 2001-02 are 35 per cent higher than 2000-01, up from a combined \$164 million to \$221.75 million. Again, this dwarfs the \$22.5 million they reported in 1997-98 (see *Figure 4*).

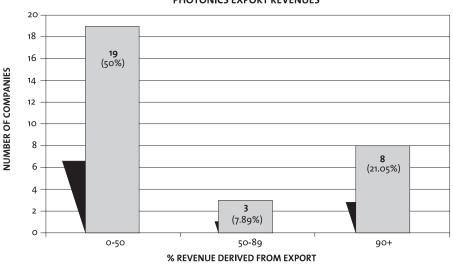




#### PHOTONICS REVENUE

Of those that responded to questions about their export revenue, 29 per cent reported that they derived more than half their revenue from exports, 21 per cent of those deriving more than 90 per cent of their revenue from exports (see *Figure 5*).

#### Figure 5. Export revenues of surveyed companies from photonics.



#### PHOTONICS EXPORT REVENUES

10

# Environment

## 5. Environment

The 1998 report identified a number of issues relating to the general environment for start-up companies in Australia. Since then, many positive developments have emerged in several of these areas, but these changes have in themselves highlighted other issues.

In particular, the 1998 report pointed to immature venture capital markets in Australia, which lacked both the financial resources and the experience in commercialising technologies that were available to researchers and developers in, for example, the US. It provided the case study of Indx, a spin-off of the Australian Photonics CRC, that was acquired by JDS Uniphase after finding that the venture capital necessary to continue as an independent company was too difficult to obtain in Australia.

At the time of the study, the Commonwealth Government's Innovation Investment Fund had only just been launched. Since then, through a combination of the effects of this incentive and the worldwide venture capital boom, money invested in Australian venture capital funds has grown rapidly. According to the Australian Venture Capital Association, \$266 million was raised by Australian Venture Capital funds in 1998. This rose to a record \$1.197 billion in 2000.

Australian venture capital funds have also "dipped their toes" into photonics, most notably Macquarie Bank and Allen & Buckeridge.

Australia's venture capital industry is still immature, however, and small by international standards. For example, of the \$220 million in external equity raised by Redfern Photonics and its subsidiary companies from 2000 to June 2001, \$44 million came from Australia, indicating how far the venture capital industry has come in a few years, but how far it has yet to develop before Australian investors fully understand and participate in the opportunities afforded by the Australian photonics industry.

The Australian Photonics CRC used some of the proceeds from the Indx sale to create Redfern Photonics Pty Ltd (RPPL), an independent company, to act as its commercialisation and investment arm. The RPPL strategy is to leverage the success of each CRC spin-off by creating a marketing infrastructure and an entry point for venture capital wishing to participate in a mini-portfolio of technologies. RPPL successfully raised \$54 million in difficult market conditions in May 2001. This money will in turn be invested in companies RPPL establishes to take to market individual technologies and products developed in the Australian Photonics CRC. The success at raising this money indicates that the model of creating a brand to attract overseas venture capital to Australian photonics investment opportunities is favourably regarded by overseas investors.

Tax laws relating to **employee share option plans (ESOPs)** were identified as a concern to high-tech start-ups in Australia in a report to the Federal Parliament (*Shared Endeavours: Inquiry into employee share ownership in Australia, House of Representatives Standing Committee on Education and Workplace Relations, January 2000*). Photonics industry start-ups are among those companies affected. Established information and communications technologies (ICT) companies also tend to make more extensive use of employee share participation programs than other industries.

At the time of publication, the Commonwealth Government had not announced any proposed changes to tax laws related to employee equity ownership, but it is understood that an inter-departmental committee had been investigating the issue for several months on instructions from the Cabinet.

The Commonwealth Government's **Competitive Pre-Seed Fund for Universities and Public Sector Research Agencies** of more than \$78 million over five years was announced to address the perceived need to encourage further the commercialisation of research conducted in the public sector. At the time of writing, applications to manage the funds were being received.

Another initiative of note announced by the Commonwealth Government in 2001 was a \$129 million **World-class Centre** of Excellence in Information & Communications Technology (ICT), designed to increase research and commercialisation of ICT technologies. The Government expected to invite bids from prospective operators of the centre in late 2001, with a winning proposal to be announced mid-2002. It is possible that photonics will be among the technologies receiving consideration in this process.

The **Major National Research Facilities (MNRF) Program** is a one-off competitive grants program to support the establishment and operational costs for research infrastructure of international significance, to improve Australia's capability in science, engineering and technology,

maintain and enhance Australia's international scientific and industrial competitiveness, and support the rapid commercialisation of research results. The program was announced in 2001 in the Government's *Backing Australia's Ability* initiative, with \$155 million allocated over five years. The estimated value for 2001-2002 is \$3.5 million.

The Australian Photonics Cooperative Research Centre was a recipient of \$9.5 million funding under this program, which will be used in the development of new-generation miniature high-speed optical fibre communications systems at a national research facility. This new Bandwidth Foundry will develop the science and technology in photonic integrated circuits (PICs) and PIC packaging, and will offer the opportunity to be the forerunner of large-scale PIC manufacturing plants that will emerge in the next decade. Establishment of the Foundry will give Australian enterprises a competitive edge through early access to PICs, with an ability to scale to demand and circuit complexity.

**Cluster networks** are an important means of encouraging emerging technologies. There are three state photonic networks operating in Sydney, Melbourne (the Victorian Photonics Network) and Canberra. The aim of the statebased cluster networks — which include companies, government agencies and academia involved in the photonics sector — is to facilitate greater collaboration and communication on issues affecting these organisations, which will in turn assist the growth of the industry and maximise market opportunities.

It is anticipated that state networks will also be established in Adelaide and Brisbane. The development of these clusters is being facilitated by the Australian Photonics Forum through AEEMA, with the support of relevant state government industry agencies.

The **electronics industry Action Agenda**, announced in May 2001, will also provide important impetus to the further development of the photonics industry in Australia. At the first meeting of the Action Agenda Strategic Leaders Group, three key working groups were established to develop strategies in the broad areas of market access and industry branding, industry development and the commercialisation of R&D. At the meeting, the leaders developed a definition of the electronics industry, and agreed that photonics technologies be incorporated in this. The leaders also discussed the current domestic and global position of the electronics industry, and initiated discussion about a vision for the industry.

## Conclusions

## 6. Conclusions: Emerging Issues and Trends

In the wake of the telecommunications market turmoil, particularly in the US, the need to address the economics of the industry has become a major issue.

#### Going the 'last mile'

As discussed earlier, the last mile connection of fibre optic networks to the home and business has received intense attention.

The rollout of DWDM technology in the long-haul market is almost complete, but this capacity is hitting a bottleneck at the next stages: the metro and access levels that will take broadband capacity to within the reach of all businesses and consumers. This bottleneck must be overcome for the next wave of development and growth of the industry to occur.

Commentators point to two causes of this bottleneck. On one hand, attempts to force open access to consumers through creating a competitive marketplace in the local loop have not succeeded to anything like the extent hoped. This proved particularly traumatic in the US market, where new participants in the telecommunications market were caught undercapitalised in a falling market, dragging down their technology suppliers with them, as described above. This has led to calls for policy makers to re-examine the competitive landscape.

At the same time, broadband applications for consumers and businesses have not emerged at the speed necessary to drive investment in infrastructure. Napster and similar music-sharing services have demonstrated the speed with which demand for capacity can be created by online 'killer applications', but there remains a chicken-and-egg impasse for broader business and residential markets.

Despite this persistent bottleneck, Professor Mark Sceats, Chief Executive Officer of the Australian Photonics CRC and Chief Technology Officer of Redfern Photonics (the majorityowned spin-off company created in 1998 to develop companies to commercialise technologies developed in the CRC), believes last mile connectivity is an area where Australian research and subsequent commercial investment must increasingly focus in the near term. There are signs that larger equipment manufacturers are investing in low labour cost countries such as China, and at the same time they are cutting back operations in North America and Europe.

If manufacturing costs are sufficiently reduced, then the bandwidth bottleneck to the user will be opened. This could have an impact on demand similar to that created in the electronics industry by the invention of the integrated circuit. This is what is presently driving investment into China. Professor Sceats believes Australian research efforts must focus on developing new manufacturing techniques and possibly new materials applications in photonics technologies to dramatically lower the cost of manufacturing of photonics components. The development of new materials and manufacturing techniques that reduce labour costs as a relative proportion of manufacturing could shift the economics of the industry without large parts of the manufacturing process moving out of countries such as Australia.

## Current strengths of the Australian photonics industry:

- Scope and quality of research and development, resulting in superior technology
- R&D is at the cutting edge, not in the mainstream
- Skill and knowledge level of Australian management and researchers
- · Speed to market
- Presence of multinationals such as JDS Uniphase with R&D manufacturing capability located in Australia
- · Capacity of CRC to generate spin-off companies
- Ability to attract high-level expertise in ancillary areas such as marketing, human resources, start-up ventures
- A strong cluster in Sydney, with emerging clusters in Melbourne and the ACT, and potential in Brisbane and Adelaide.

## Perceived current weaknesses in the Australian market:

- Volatile domestic market with major telecommunications companies operating in a deregulated market
- · Absence of major systems developer
- Low level of investment by Australian venture capitalists
- Low level of market research and market development of the industry
- Apparent small size of the domestic market
- Low level of investment in the establishment of plant and facilities
- Critical mass has not been reached in any of the sub-component markets
- Low level of government support for developing industries (not research)
- Low level of involvement in the nascent industry association
- Low number and distribution of education and training programs to support the industry
- Declining enrolments in physics-based science and technology courses in schools, TAFEs and universities
- Loss overseas of leading Australian academics in this field.

The skills needs of emerging industries: A case study of the companies established by the Australian Photonics CRC. TAFE NSW Industry Partnership Centre, 2001. The disinvestment in Australia by large multinational businesses is an issue of serious concern. There have been significant layoffs by telecommunication companies across the board, with perhaps the most serious being Nortel's decision to close its Sydney photonics component manufacturing plant. The reasons why these businesses are reducing their efforts in Australia need to be considered. Is there a disproportionate disinvestment here compared with other parts of the world? Australia also needs to consider what can be done to lure these organisations to retain and reinvest in the high value-adding parts of their businesses here as the global market recovers.

Ian Ritchie, Chief Executive Officer of JDS Uniphase in Australia, says satellite offices of international companies are vulnerable in the present downturn if they are not in a market that has achieved critical mass, with good infrastructure, customers and supplier bases. He says Australia has yet to develop a unique, compelling reason for multinational companies to site operating units here.

#### **Research funding and personnel**

The 1998 report identified how the Australian Photonics CRC had provided a powerful focus and guiding hand for photonics research in Australia since its creation in 1992. This is mainly based on the awareness it has created internationally of the skills available in Australia.

Funding uncertainties, however, seem to be causing concerns in the area of personnel. Ross Halgren (co-author of the 1998 report) fears that a cycle, similar to that relating to funding described in his original study, is emerging in the research personnel resources available to the CRC.

The 1998 report identified the mistiming of CRC funding cycles — ie., the gap between one CRC round of funding ending and another commencing — as presenting a potentially serious problem because of the risk of a loss of momentum during that period. The CRC has weathered that period and is now into its second round of grant funding.

The Australian Photonics CRC is not precluded from seeking a third round of CRC funding at the conclusion of its present grant in 2006. However, there are still several points of uncertainty on the horizon for the CRC. The CRC faces a crucial milestone in 2002, when it is able to apply for 'top-up' funding for the last two years of the present grant round. The present grant provides \$4.7 million each year to 2004. In the last two years of the grant period, funding falls to \$2 million a year.

The CRC will apply in 2002 for additional funds to 'top up' funding to \$4.6 million for these last two years. If its funding application is unsuccessful, it is likely that the commercial partners of both the CRC and the Redfern Photonics group of companies will see this as an indication that the CRC is not favoured for a third round of funding.

Even if the CRC is successful in receiving 'top-up' funding in 2002, this does not mean it is assured of receiving a third round of funding. If the Australian Photonics CRC received 'top-up' funding but then failed to succeed in the next CRC funding round, it would face problems winding up operations, according to Professor Sceats. He says it is crucial that the research projects under way in the CRC are given time to wind down, and suggests that one way this might be addressed would be for an additional two years of 'top-up' funding to be extended to CRCs that were subsequently unsuccessful in applying for a third full funding round.

The round-by-round funding process and the uncertainty it creates means the Australian Photonics CRC and its associated research entities could face a difficult recruiting period in the next few years.

The CRC must continually attract new research personnel, and this need has accelerated with the growth of the commercial photonics industry in Australia and overseas. A steady stream of researchers from Australian universities and the Australian Photonics CRC have entered the private sector, both in Australia and overseas.

The Australian Photonics CRC has deliberately developed a mechanism to allow researchers to do this in such a way as to maximise the return to Australia. The Redfern Photonics group of companies was conceived to allow researchers to develop their entrepreneurial potential by following the fruits of their research into start-up companies. Redfern Photonics and Australian Photonics Pty Ltd identify researchers and innovations suitable for incubating into start-up companies, and assist researchers to move along that process.

Halgren warns, however, that the early success of this model has already shown a need for a complementary structure to recruit and train new researchers to continually replenish the stock of new intellectual property. This will become increasingly difficult as the present funding round draws to a close, at the same time as the very success of the Australian Photonics CRC so far is creating national photonics research staffing challenges.

Halgren believes that there is now a danger that Australia will develop a boom-bust cycle of photonics industries where the work of one generation of researchers is not consolidated by using it as a platform for the next - unless it can smooth the research recruitment pipeline. According to Professor Sceats, the CRC has lost about a quarter of its research personnel in the past three years to the businesses spawned to take technologies created in the CRC to market. Melbourne University's Photonics group has lost threequarters of its researchers to companies in Australia and overseas in the past couple of years and is presently on a recruitment drive to rebuild its personnel resources.

Professor Sceats says the Australian Photonics CRC has also embarked on a recruiting program under which it will employ researchers and second them to the university members of the CRC. He hopes in this way to address staffing problems, but there are timing issues that remain of concern.

#### WEALTH-CREATION CYCLE AT THE CRC

According to Professor Mark Sceats, research programs in the Australian Photonics CRC typically require five years to mature to the point where they are ready to be developed into a commercial enterprise. The Australian Photonics CRC funding cycle has several points of uncertainty, even if its funding applications are all successful. The first of these is in 2002, followed by another in 2005-06 as the next round of funding rounds begin, followed by another three to four years later when, assuming the next round is structured in the same way as the previous one, another 'top-up' application is made.

None of these periods provides a full five years of certainty, and, more importantly, the uncertainty about the future of the program in the 12-18 months prior to each funding announcement is likely to cast a shadow over recruitment. If the Australian Photonics CRC commercialisation process is to become a permanent wealth-creation cycle, it is important that the research staff 'pipeline' is filled at the top at a steady rate so it can supply a constant flow of new technologies and start-up businesses.

#### **Skills and employment**

Another area where industry participants report emerging concerns is in skills and employment, at both the research and enterprise level. Skills and intellectual property are highly sought after by international photonics companies and act as an important lure to overseas investment.

Photonics companies also face problems recruiting personnel with the skills they require.

According to an unpublished survey in 2000 of 12 Australian photonics firms conducted by Tekhne Pty Ltd for the Australian Photonics CRC, if Australia maintained its market share at 1.2 per cent of the global market, then the resulting skills requirement would be for 24,700 workers specific to the industry and for 32,000 workers in associated industries/areas by 2010. Data from the same study showed that, by the year 2010, these 12 firms would create a total of 2,750 jobs of which 1,200 would require VET/TAFE qualifications. This would represent 43.6 per cent of the total demand at that time (see *Table 3*).

#### Table 3. Photonics qualifications data from unpublished Tekhne survey, 2000.

**TEKHNE** sample (12 companies)

Qualification	2001	Forecast 2010	% increase
PhDs	65	140	115
Postgraduates	70	300	329
Undergraduates	300	920	207
TAFE	190 (29.4% of the total)	1200 (44% of total)	532
Non-graduates	20	190	
Total	645	2750	326

Data supplied by Tekhne Pty Ltd for the Australian Photonics CRC

The Tekhne study forecast that the entire Australian photonics industry would create approximately 24,700 new jobs by 2010. On the basis of its proportional division above, the number of VET qualified jobs predicted is 10,560.

The 2001 TAFE NSW study, *Skill needs of emerging industries:* A case study of the companies established by the Australian Photonics CRC predicts slightly lower numbers and on the basis of current expectations would forecast a minimum of 6,916 jobs requiring VET qualifications by 2010. Given the fact that the size or earnings of the Australian companies in the industry are unknown, it would be wise to exercise caution in this study in relation to forecasting future demand. However, the hypothesis of rapid industry growth appears to be substantiated by the growth of the individual companies in this study and the industry globally. It is reasonable to argue that significant numbers of workers will be required and that demand for VET qualifications will be strong.

To address the emerging industry skills requirements, the Australian Photonics CRC — with the support of the ACT and Commonwealth Governments — created the Photonics Institute, which was officially launched in September 2001. The Institute's mission is to develop curriculum to take students from secondary school through to the job market, and to develop innovative ways of delivering that material on line. It is working with numerous partners, including Questacon, to take outreach students, and is based in Canberra and Sydney. It is hoped that this will not only encourage more young people to take an interest in photonics, but also allow students outside major metropolitan centres access to world-leading curriculum. The Commonwealth Government also provided the Australian Photonics Cooperative Research Centre with \$1.5 million to support photonics training.

TAFE NSW became a member of the Australian Photonics CRC in 1998 and has developed nationally accredited training for photonics, as well as a laboratory at Lidcombe College, NSW. The TAFE Industry Partnership Centre (IPC) assists the CRC and its companies to negotiate the VET system. It has created links between the CRC and industry training and advisory boards (ITABs) — both state and national — and acts as an interpreter of the VET system for these companies. The IPC, the CRC and its spin-out companies conduct school tours and student visits of the facilities of these companies.

But JDS Uniphase's Ritchie says there are skills issues beyond the control of the photonics industry. He argues that there is a compelling need for modern manufacturing industry skills. Each photonics engineer needs to be supported by two to three manufacturing, design, software and production engineers, as well as other staff such as marketing and logistics personnel, who provide functions to support manufacturing operations and the development of market opportunities. Ritchie says these general skills are essential to the development of a whole range of industries, from biotechnology to medical components. In this way, a balanced industrial sector exists: one that is crucial to the success of Australia's photonics industry and that can be stimulated by the success of that industry.

"A disturbing feature of industry responses in both the Tekhne study and ours was that firms expressed concern about the possible lack of skilled workers to meet company growth plans. If the Australian photonics industry is to grow, there is now an urgent need to provide some assurance to companies that programs are in place to generate adequate numbers of skilled workers to support their investment in growth."

> The skills needs of emerging industries: A case study of the companies established by the Australian Photonics CRC. TAFE NSW Industry Partnership Centre, 2001

#### Packaging

Another important issue for development of the photonics industry is packaging. The Australian Photonics CRC plans to develop a world-class facility for the research and development of the integration and packaging of high-speed optoelectronic components, and the integration of optoelectronic components with the necessary highspeed electronics and control circuitry. The project covers the design, prototyping, integration, pigtailing, packaging and environmental certification of advanced optoelectronic modules. The facility will deliver advanced prototype modules that are packaged to MILSPEC/Bellcore standards.

In August 2001, a Faraday Partnership in electronics and photonics packaging and interconnection (EPPIC) was established in the UK. This aims to co-ordinate the UK industry's research effort on packaging, interconnect and manufacture for the electronics and photonics sectors.

It will direct programs into the priority areas of high-speed/power, harsh environment, integrated optical/electronic, high-density, high-reliability, and low-cost packaging. Its planned research programs include computer modelling to investigate and predict failure of circuits exposed to extreme environments of shock vibration, thermal and electrical loading; the development of photolithographic methods of achieving 3D connectivity; and the incorporation of optical fibre interconnects into lowtemperature co-fired ceramic (LTCC) high-speed modules.

#### PHOTONICS IN POWER APPLICATIONS

A seven-year development project involving power and automation technology company ABB, NSW highvoltage electricity network owner TransGrid, and the Australian Photonics Cooperative Research Centre has resulted in the development of a fibre optic current transducer (FOCT).

The device is a novel optical fibre and digital processing system that measures changes in the phase-shift of a light source caused by the magnetic field produced by an electrical current in high-voltage networks. The system then analyses light from the sensor to measure the magnetic field and hence the current in the high-voltage circuit. The configuration of the sensor coil minimises the interfering environmental effects of temperature and vibration. The wide dynamic range of the FOCT makes it the first system of its kind to offer a practical solution for driving protection, control and metering devices from a single transducer. Because its performance is not limited by the geometry of the coil, is it suitable for a wide range of high-voltage applications.

Its accuracy, bandwidth, dynamic range and environmental performance are equivalent, and in some areas superior, to conventional current transformer technology, and well able to meet the demands of new electricity markets. It is compact, light and has the potential to be easily integrated with other high-voltage equipment.

# Appendices

### **Appendix A**

SURVEY SENT TO PARTICIPANTS IN THE AUSTRALIAN PHOTONICS INDUSTRY, 2001

### **Appendix B**

SURVEY DATA ANALYSIS

### **Appendix C**

1998 INTERNATIONAL PHOTONICS BENCHMARKING MISSION REPORT (abridged version)

## Acknowledgements

The authors, David Forman and Jennifer Liston, would like to acknowledge the help and input of the following:

#### Ross Halgren,

Chief Engineer, Redfern Broadband Networks.

#### **Daniel Phillips**,

Executive Director, Macquarie Bank.

#### Ian Ritchie,

Chief Executive Officer, JDS Uniphase.

#### Angus M Robinson,

Chief Executive, the Australian Electrical and Electronic Manufacturers' Association (AEEMA).

#### Professor Mark Sceats,

Chief Executive Officer, Australian Photonics CRC.

#### **Edward Tapanes**,

Managing Director, Future Fibre Technologies.

#### Karen Whittingham,

TAFE NSW Industry Partnership Centre.

All those organisations who kindly spent valuable time and effort participating in the survey.

## Appendix A

SURVEY SENT TO PARTICIPANTS IN THE AUSTRALIAN PHOTONICS INDUSTRY

### **PHOTONICS INDUSTRY SURVEY - COMMERCIAL IN-CONFIDENCE**

Name:		
Position:		
Company name:		
Street address:		
		Post code:
Postal address:		
		Post code:
Telephone:	Facsimile:	E-mail:

#### **GENERAL INFORMATION**

1.	Principal business activity (if not photonics):			
	Manufacturing	Con	nponent Su	ipply
	Equipment Supply	Serv	/ice	
	□ Support	🗌 Oth	er (please s	specify)
2.	Date business established in Australia			_
3.	Publicly listed company Percentage o/s ownership (please indicate what country)		ately owne	ed
4.	Indicate what segment(s) of the photonics in	dustry y	ou are prin	narily involved in (tick wherever applicable)
	Dense Wavelength Division Multiplexing			Aggregation Devices
	□ Metro-Dense Wavelength Division Multip	lexing		Enterprise Access
	Access Systems			Residential Access
	□ Wavelength Routers			Other (please specify)
	Optical Switches			
	Terabit Routers			

#### REVENUE

<ol><li>Indicate revenue (AUS\$ amount) from photonics-related activitie</li></ol>
--

6.	. Revenue projections for next two years					
	in 1996-97					
	in 1998-99	in 1997-98				
	in 2000-01	in 1999-00				

7. What percentage of photonics revenue is derived from exports? \_\_\_\_\_\_

#### **EMPLOYMENT & SKILLS**

(If your company operates in a range of areas that includes photonics, please indicate the number of people employed in photonics-related activities ONLY)

8.	Number presently employed	ł		
	in 2000-01	in 1999-00		
	in 1998-99	in 1997-98		
	in 1996-97			
9.	Employment projections for	next two years		
10.	Number of workforce with t	ertiary educational q	ualifications in photonics a	s indicated below.
	Entry level (trainee, appr	entice, etc)		
	□ Vocational educational t	raining, e.g. TAFE etc		
	Graduate			
	Post-graduate			
	Overseas qualifications	not recognised in Aus	tralia:	
	□ VET		Post-graduate	
	Graduate		□ Other (please specify)	
	🗌 No formal qualificati	ons		
	Other (please specify	)		

## Appendix B

#### SURVEY DATA ANALYSIS

#### AUGUST 2001

Number of companies sent survey:	362
Number of company surveys completed and returned:	39
Response rate:	10.77 per cent

**Appendix C** 

## **Photonics** in Australia: International Benchmarking Mission **FINAL REPORT** (abridged)

Japan, UK Sweden, USA

May 1998







## Preface

## Preface

## Purpose of International Benchmarking Mission

The International Benchmarking Mission was undertaken at the request of the Steering Committee of the Photonics in Australia Industry Project. The primary purpose of the Mission was to:

- 1. assess Australia's positioning in photonics technology development and commercialisation; and
- 2. to identify where opportunities for Australian Industry may arise.

This report provides a detailed account of the information obtained by the delegates, Ross Halgren and Phil Carmont, through visits to world leading companies and research organisations in Japan, UK, Sweden and the USA. The information sought and obtained from these visits is intended to provide informed input for the decision makers in Australian Industry, relevant Australian Government Departments, and Australian Research Institutions.

To benchmark Australia's technological and commercial position, the following issues were addressed where appropriate and agreed to by the Host Organisations:

- Research income or company R&D spending as percentage of gross sales;
- Source of research direction (Own control, Product Division, Customers; Government);
- Near term and long term product opportunities;
- Industries perceived to be driving demand (eg, Telecommunications, Medical etc);
- Emerging photonics technology trends;
- Importance of vertical integration;
- Qualification requirements of R&D staff for institutional research or industry employment;
- Interaction between industry and educational or other research institutions;
- Degree of direct Government assistance;
- Existence and significance of entrepreneurial spin-off companies;

- Availability of private sector risk capital;
- Perception of Australia's photonics technology research & product development; and
- Willingness to invest in and/or collaborate with overseas counterparts.

#### **Final Report Overview**

This report summarises the technical and commercial findings of the visits (outlined in greater detail in the Visit Report) and presents the delegates' evaluation of Australia's position and opportunities in photonics. It presents a number of recommendations for the management, technical direction and commercialisation of Australia's photonics research, development and commercialisation activities.

#### **About The Authors**

Ross Halgren and Phil Carmont were selected for the International Benchmarking Mission by the Photonics in Australia Steering Committee of which the Department of Industry Science & Tourism, The Warren Centre for Advanced Engineering and the Macquarie Bank are members. They were chosen based upon their complementary knowledge and experience in photonics technology development, application, and investment strategies.

#### Acknowledgements

The delegates would like to thank the representatives of the following organisations for their support in preparing for and funding this International Benchmarking Mission:

- The Warren Centre for Advanced Engineering
- The Department of Industry, Science and Tourism
- Macquarie Bank Limited
- The Office of the Australian Government Counsellor, Industry Science and Tourism in Washington DC

In particular, the editorial advice from Greg Gurr (DIST- Canberra) was greatly appreciated.

The delegates would also like to thank all representatives associated with the Australian Photonics CRC and their Australian Industry Partners who took the time to organise visits or provide contact names for the delegates to follow-up.

Finally, the delegates would like to thank the representatives of the Host Organisations visited during the Mission, who helped coordinate the visits, prepared and attended presentations, and provided laboratory tours.

## Executive Summary

## **Executive Summary**

#### Introduction

This report benchmarks Australia's photonics technology and industry position relative to international activities and highlights emerging photonics opportunities that may be addressed by Australian industry.

The information presented in this report is based on the International Benchmarking Mission undertaken in May 1998 to Japan, UK, Sweden and the USA, and on additional research before and after the Mission to extend the coverage of the study.

The benchmarking information and opportunities are presented in terms of Australia's underlying technology capabilities, venture capital investment initiatives, government infra-structure support and industry success stories in accessing appropriate distribution channels.

#### **Key Observations**

#### I. The Future is Bright

Australia has built-up a solid intellectual property base through its 25 year investment in the research and development of photonics based technologies. As we approach the year 2000, the 2<sup>nd</sup> generation of photonics technologies being developed in Australia and overseas, presents a range of new product and systems opportunities for Australian industry. Given the infra-structure support currently provided by Government and leading-edge Customers; the recent Venture Capital (VC) funding initiatives; and the role models of successful start-up companies; there is every reason to believe that Australian industry can break out of its mold as a provider of specialised photonics technologies and components, and move up the food-chain into value-added photonics products and systems for the mainstream IT&T market.

#### II. Australian Research Standing

Australian research organisations have excellent coverage of the range of 2<sup>nd</sup> generation photonics technologies being developed overseas. The flip-side to this is that Australia's research investment is being spread too thinly in some areas, thus reducing its effectiveness. Where there is focus, such as in optical-fibre based technologies (couplers, in-fibre gratings, multiplexers, circulators, sensors, etc), start-ups have been successful in producing a range of internationally competitive components that have attracted overseas investment. An area of intense photonics research where Australian technology is showing promise and international attention is in Planar Optical Waveguides. Given these successes, Australia is now recognised internationally as a leading player in these particular photonics technologies. This recognition should not however, be construed as being a leader in photonics generally. Technology areas where Australia falls short may need to be licensed rather than developed if Australia is to mature as an innovator of products rather than a developer of technologies.

#### III. Australian Industry Standing - IT&T Markets

Overall, Australia's industry standing in the more lucrative, mainstream IT&T markets is considered poor by international standards due to the lack of vertical integration into higher-value, locally developed Photonic products and systems. The challenge for Australian industry generally is for fast-moving SMEs who have already exhibited vertical integration capabilities for 1<sup>st</sup> generation photonics technologies, to access VC funding; acquire 2<sup>nd</sup> generation technologies through licensing or acquisition; and network with 2<sup>nd</sup> generation photonics and Broadband technology researchers and other SMEs, to move the industry up the food chain as a supplier of 2<sup>nd</sup> generation photonics products to the world market. Access to this market can be via the systems integrators, such as resident multinational corporations (MNCs). Indications are that it will take at least 10 years for Australian industry to mature in this way.

#### **IV. Australian Industry Standing - Niche Markets**

In contrast to the mainstream IT&T market, Australia's positioning in the niche industrial (including Defence) markets is already at the product and systems level for the 2<sup>nd</sup> generation photonics technologies. However, it is not yet clear that Australian industry is leading in many areas. For example, in the case of laser ranging systems and optical-fibre based underwater surveillance systems, Australian industry at both the SME and MNC levels is developing what appears to be leading-edge products by 1<sup>st</sup> generation standards, but these are less advanced than other US-based industries who have greater funding and support from US Defence research organisations. Optical-fibre based transducers for measuring current in high-voltage power systems appear to have the international attention of ABB,

however, it is understood that ABB are also considering a number of alternative technologies in parallel. There is not yet a clear winner.

#### V. Market Trends

There are several market trends that indicate where future Australian research activities could be focused. For example, the Internet growth that is currently driving the commercialisation of Dense Wavelength Division Multiplexing (DWDM) technologies appears to need 100 Gbit/s all-optical packet switching over DWDM as a future technology in its evolution. It is likely that by the time this technology is developed and commercialised, it will have applications in Trunk Networks, Metropolitan Area Networks (MANs) and Fibre To The Curb (FTTC) Networks. Interfaces between optical and electrical media (RF, XDSL etc) will be required in all cases. Associated with the Broadband revolution will be the need for capacity upgrades at all levels of the technology food chain. These factors are driving the development of high speed optical interconnects for future computer & communications equipments and the worldwide interest in the integration of optical planar waveguides and electronic circuits in a single package. In niche market areas, local and remote sensing, measurement and spectral analysis applications appear to be the main drivers for future photonics technology developments.

#### **VI. Future Research Focus**

Australian researchers should focus on technology areas that fit with the market trends and for which they have a leading position. An increased competitive position for Australian industry would be achieved by forming joint research projects with others at different levels in the technology food chain. For example, the photonics and Broadband CRCs could achieve more together than in isolation. Examples of technology areas where Australian researchers appear to have a lead and could develop further include: Integrated Optical and Electronic Circuits (IOECs), 100 Gbit/s packet switched MANs and a range of photonics based sensors, transducers and lasers for measurement, surveillance and spectral imaging applications. The technologies needed for acoustic underwater surveillance could be developed as part of this. To maintain the development and accelerate the commercialisation of these technologies, it is important that the government/industry funding cycles for successful CRCs overlap in future, and that key researchers move with their technology into industry, as the product champions.

#### **VII. Australian Industry Opportunities**

Photonics product opportunities are crying out for Australian industry to pick-up and run with. Short-term opportunities include: Wavelength Converters and optical Add/Drop Multiplexers for interfacing 1<sup>st</sup> generation analog (RF) and digital communications products to 2<sup>nd</sup> generation 16-40 channel DWDM networks; Optical Amplifiers for network installations (in contrast to laboratory instruments); DWDM MANs and Network Management Software for optical DWDM networks. Longer-term opportunities (once the technology has been developed), include: Optical Cross Connect Switches, Broadband Packet / DWDM Routers, application-specific IOEC components and a new generation of MANs, FTTC access products and niche industrial products based on IOEC components. In all these applications, the potential benefit of having local expertise in IOEC component design, simulation and pilot production facilities, is the ability to develop high-volume, low-cost photonic and electronic components that differentiate and secure the intellectual property of Australian industry products. The Mission results highlighted that the world-leading MNCs are vertically integrated and rely heavily on their in-house component development and manufacturing to differentiate their products.

# Background

## Background

#### **Mission Scope**

The primary purpose of the International Benchmarking Mission was to compare the technical direction, core competencies and commercialisation of Australia's photonics technologies with that of international research and development activities. The technology and market focus of the Mission was to be broadly based. It was to investigate both telecommunications and nontelecommunications applications of photonics and to identify where opportunities for Australian Industry may arise. A secondary purpose of the mission was to establish new contacts and identify new collaborative opportunities between Australian and overseas organisations for the purpose of accelerating Australia's photonics developments.

In the three weeks that were allocated to the Mission, only a limited number of organisations could be visited (15 in total) and hence the sample size of the International activities that could be investigated was limited. To diminish the impact of this limitation, a mix of countries (Japan, European & the USA) and a wide mix of organisations were selected. These included:

- 4 Large Multinational Corporations;
- 2 Medium Enterprises;
- 2 Small Enterprises;
- 1 Telecommunications Carrier;
- 1 Engineering Consulting Company;
- 3 Universities;
- 1 Defence Research Organisation; and
- 1 Measurement Standards Organisation;

Additional research was undertaken by the delegates before, during and after the Mission to extend the coverage of the study. This included a conference call with CE Unterberg Towbin, a US Investment Bank in New York and local visits and discussions with two Multinational companies, four SMEs, three Universities, DSTO (Melbourne) and Telstra Research Labs. The following is the list of countries/continents and organisations visited during the Mission:

#### JAPAN

1. NEC C&C Media Research Laboratories (Tokyo)

#### EUROPE

- 2. British Telecom Laboratories (Ipswich UK)
- 3. Cambridge University Engineering Department (UK)
- 4. Arthur D Little Cambridge Consultants (UK)
- 5. Ericsson Components (Kista Sweden)

#### USA

- 6. US Navy Research Laboratory (Washington DC)
- Ciena Corporation (Linthicum MD) by Telephone & Brochure drop/pick-up only
- 8. Lucent Technologies (Murray Hill NJ)
- 9. Galileo (Sturbridge MA)
- 10. National Institute of Standards & Technology (Boulder CO)
- 11. University of Colorado at Boulder (Boulder CO)
- 12. New Focus Milton Chang (Santa Clara CA)
- 13. CE Unterberg Towbin (New York NY) by Telephone Conference Call
- 14. Atmosphere Networks Rob Newman (Cupertino CA)
- 15. HP Communications & Optics Research Lab. (Palo Alto CA)
- 16. UCLA Electrical Engineering Department (Los Angeles CA)

Detailed technical and commercial information pertaining to the above organisations is included in the associated Visit Report for the Mission.

## Overview of Photonics Applications and Technologies

A formal definition of photonics is:

The control, manipulation, transfer and storage of energy and information using photons, the fundamental particles of light.

A non-exhaustive list of applications requiring the latest photonics technologies include:

- **Broadband Telecommunications** needed to meet the increasing demand for interactive Internet services and future high definition video-on-demand, Hi-Fi audio, and graphics based data services for the mass consumer and business markets.
- High Performance Computing using photonics technologies to speed up the transfer of massive amounts of data between distributed electronic processors and memory. Virtual reality (3D imaging and video) - initially important to Defence surveillance and mission planning, will also flow-down to the highervolume consumer and business applications.
- Industrial Measurement and Control especially in non-benign environments (high pressure, high temperature, high voltage, high stress, etc) is proving to be a niche but viable market for photonics technologies where existing technologies are costly or inferior.
- Remote Sensing and Surveillance such as measuring distances to "mm" accuracy, mapping terrain features or water depth, detecting movement of remote objects and characterising object features from a distance.
   Applications include mining, geodesy, agriculture, environmental monitoring and Defence.
- **Medical** imaging, diagnosis & surgery are one of the oldest and well known applications that will improve with time as new and improved photonics technologies are introduced.

The relevance of the various photonics technologies and Australia's positioning may be better understood by expanding on the most common photonics components and their applications:

• **Optical Fibres**, now no thicker than a human hair, were first developed in the 1930s to transfer images over short distances - the first fibre bundle being assembled for medical applications. However, it wasn't until 1970 that fused silica glass fibres were first developed by Corning with the low loss needed for practical telecommunications applications. In Australia, relatively low loss "liquid-core" optical fibres were first developed in 1973 by AWA and the CSIRO, followed by "solid-core" optical fibres in 1976. Today, there are two high-volume optical fibre production facilities in Australia, albeit now based on Corning and Sumitomo technologies, and one SME — Redfern Fibres Pty Ltd — providing special purpose optical fibres to local and overseas customers. Optical fibres have many variants and properties that can be *manipulated* to meet the requirements of different applications (communications, acoustic sensing, temperature sensing, current sensing, strain sensing, bend sensing, inertia sensing, etc). The delay incurred by light travelling through an optical fibre can also be used as a means of *storing* information for short periods (eg, as a data buffer for packet switching). Information can be stored for longer periods by using loops of fibre with in-fibre optical amplifiers to prevent the data from fading away (akin to Dynamic Random Access Memory).

- Optical Splitters are components for *broadcasting* a optical signal to multiple devices or users. Optical
   Couplers are components for *combining* two or more optical signals into one optical fibre for example.
   Australian Optical Fibre Research (AOFR) in Canberra has one of the world's leading research and manufacturing facilities for these components. This technology was developed in Australia, and is now owned by ADC of the USA.
- Planar Optical Waveguides are similar to optical fibres

   (ie, Circular Optical Waveguides) except that they are
   formed by depositing layers of doped glass materials
   onto a planar substrate using masks to define the
   waveguide structure a manufacturing concept similar
   to that used for integrated electronic circuits. It is
   expected that these emerging Photonics components
   will eventually be integrated with electronic circuits and
   will replace most existing photonics components for a
   wide range of applications (except optical fibre for
   transmission). The development of low cost optical
   fibre pigtail and V-groove splicing technologies go
   hand-in-hand with this trend.
- V-Groove Splices are hairline grooves cut as a V-shape in silicon or some other material for the purpose of accurately aligning and connecting two-fibres together, or for connecting a fibre pigtail to another component (laser, electro-optic modulator, photodiode receiver, splitter, coupler, optical filter, planar optical waveguide, etc).

- Lasers first developed in 1960, are now a common device for *generating* and *manipulating*<sup>1</sup> photons of light with a broad range of wavelength options. Laser technologies include solid state (eg, Ruby), gas (eg, Helium Neon), semi-conductor (eg, Gallium Arsenide) and more recently, optical fibre lasers (eg, Erbium doped). A laser has two optical mirrors one at each end of a cavity - to stimulate a continuous emission of light. In the case of a Distributed Feed-Back (DFB) laser, one of the optical mirrors may be a Bragg grating or filter, which permits only one wavelength of operation. Fibre lasers with wavelength options ranging from blue to infra-red light have recently been developed through Photonics CRC research activities. Laser applications include communications, sensing, medical, forensic and defence missile counter-measures.
- Electro-optic Modulators (such as Lithium Niobate) and Optical Switches are devices developed to externally manipulate (modulate) or control (block or switch) the photons of light generated by another device (eg, a laser). Australia has traditionally been weak in this area in terms of product development, however, indications are that this situation may be turned-around due to recent Australian developments in planar optical waveguides and associated electro-optic materials technologies.
- **Photodiode Receivers** are components which convert photons of light over a broad spectral range to electrons of current, and then amplify the current to produce a usable output voltage. Various photodiode options are available to match the wavelength windows required — 850nm, 1310nm, 1550nm etc. Various receiver amplifier options are available to meet the gain, bandwidth and noise requirements of the application.
- **Circulators** are components that provide a nonreciprocal coupling of light between two fibre paths. Applications include bi-directional optical multiplexing systems in communications, sensing and instrumentation (eg, OTDRs). Photonics Technologies in Sydney is a leading Australian developer and manufacturer of these components.

In communications applications, the term "manipulation" may include the "modulation" of laser light with audio/ video signals or data bits associated with millions of telephone conversations, television channels or PCs.

- **Optical Filters** are components that can for example, selectively *manipulate* (attenuate or pass) a single wavelength while letting all other wavelengths pass through with low loss (or be attenuated with high loss). Bulk optical filter components with broad filter characteristics have been available for some time. Dual-window optical fibre networks which operate at 1310nm and 1550nm can be built with components such as these.
- Bragg Gratings are components which provide better wavelength selectivity compared to bulk optical filters. Their applications include Wavelength Division Multiplexers (WDM) and Sensors (temperature, strain and acoustic signals). The more recent development of temperature compensated, in-fibre Bragg grating filters, for which the Australian photonics start-up INDX is a success story, provides low-cost, Dense WDM, enabling 40 wavelengths onto a single optical fibre. INDX manufactures these components in Sydney for the world-market, and is now owned by Uniphase Corporation of the USA. These same Bragg gratings are being used for strain sensing applications, and without the temperature compensation feature, can be used for temperature sensing applications.
- Optical Amplifiers are components or products which can amplifier a broad spectrum of wavelengths simultaneously. These products can be built using semi-conductor, fibre laser or planar optical waveguide technologies. The term "laser" is in fact an acronym for "Light Amplification by Stimulated Emission of Radiation". The main difference between a laser and an optical amplifier is that a laser has two optical mirrors — one at each end of a cavity — to stimulate a continuous emission of light. An optical amplifier on the other hand, relies on an input signal rather than mirrors to stimulate the emission of light. Both lasers and optical amplifiers require some form of external energy to raise the energy levels prior to emission. Optical Amplifier applications include telecommunications, distributed sensing systems and optical storage and processing systems.

# Photonics

# **Photonics Opportunities**

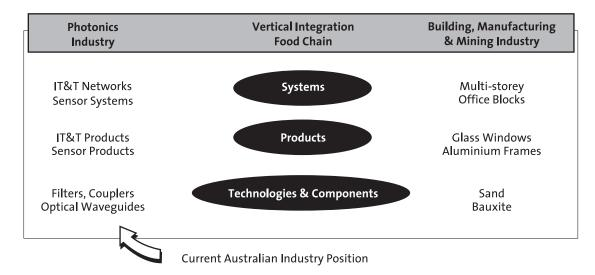
## **Benchmarking Framework**

The results of the International Benchmarking Mission upheld the importance of photonics to mainstream Information Technology & Telecommunications (IT&T) applications and niche applications, such as medical, remote sensing and industrial measurement and control systems. This was reflected in the words of Ericsson Components' researchers: "Photonics is the next big opportunity after the mobile phone," and was quantitatively supported by the spectrum of photonics technologies, components, products and systems identified and the number of organisations working in similar technology areas.

Australia's position in the photonics industry is benchmarked in terms of its photonics research standing, industry standing and in each case, the accessible opportunities. The main focus of this report has been on 2<sup>nd</sup> generation photonics technologies (broadly defined as core technologies and capabilities developed after 1990). Comparison is made in terms of mainstream IT&T trends and niche photonics applications. An overview of the industries studied, the need for a strong technology and component base, followed by trends in each of these application areas, is included first to provide a backdrop for these comparisons.

For the purpose of analysing and presenting Australia's relative position in the photonics industry, the Vertical Integration Food Chain is used as a reference model. This is illustrated in *Figure 1*, where the more mature building, manufacturing and mining industry is included for comparison with the younger photonics industry.

#### Figure 1. Vertical Integration Reference Model



#### **Industries Studied**

The Australian photonics industry can be broadly classified as being focused on either mainstream IT&T markets, or niche industrial markets (including Defence). The mainstream IT&T players can be further categorised as:

- A. Multi-National Corporations (MNCs) that initially import 2<sup>nd</sup> generation photonics products but invest in Australian photonics research in the hope of developing some products locally;
- **B.** Start-up 2<sup>nd</sup> generation Photonic component companies - nearly all acquired by MNCs - who retain the local R&D and manufacturing operations in Australia, while providing distribution channels overseas; and
- C. Indigenous SMEs that have developed products and systems locally, have retained local Australian control, but have not progressed beyond the 1<sup>ST</sup> generation photonics technologies and have limited overseas distribution (compared to MNCs). Since 2<sup>nd</sup> generation photonics has been the focus of this report, only category "B" industries has been studied in any detail.

#### The Need for Leading Edge Technologies and Components

Visits to large enterprises highlighted the importance of vertical integration in keeping ahead of the competition. From their perspective, developing new technologies and manufacturing leading-edge components before their competitors was essential to achieving product differentiation, improved features, lower costs and product protection. For these same reasons, Australian SMEs and Large Enterprises cannot hope to compete in the photonic product and systems arenas if they do not have early access to new components based on the latest photonics technologies. If Australian industry has to rely on overseas suppliers for all of its photonics components, then generally its products will be technically behind its competitors.

A corollary to this is that if Australia continues to sell-off its photonics technologies and components to overseas corporations as feeders to their overseas product development groups, it may never give its local industry the opportunity to develop world-leading products and systems, and will restrict industry moving up the vertical integration food chain.

Where there is a local technology shortfall, it is essential that Australian SMEs "network" (eg, as alpha-test sites) with overseas corporations making leading-edge components, so that they are not deprived of the technologies and components needed to be competitive.

#### Mainstream IT&T Trends

Mainstream IT&T trends are currently providing the greatest opportunities for photonics technologies. These trends are aligned to high volume, non-specialised consumer and business applications where alternative technologies may already exist, but where photonics provides significant performance improvements at lower cost. The following are examples:

#### • INTERNET GROWTH

The Internet growth has been so great in recent years that it will soon dominate the incumbent telephony network. Long-haul optical fibre networks now need much more capacity than was forecast for telephony applications. To overcome this problem, Dense Wavelength Division Multiplexing (DWDM) is being introduced into service by fast-moving start-ups such as Ciena, with established industry giants such as NEC, Ericsson and Lucent following their lead.

#### • IP OVER WDM

As the market is now Internet rather than Telephonydriven, the need for SDH and ATM networks and products is being questioned. The focus is now on sending Internet Protocol (IP) packets directly over WDM to reduce the number of processing layers, improve performance and to reduce cost. Lucent has developed a broadband IP packet switch that can be used in these applications and new Telcos such as Quest are understood to be using IP Switches for their new telephone and Internet services.

- DWDM MANS AND WDM / PLASTIC FIBRE LANS
  DWDM based Metropolitan Area Networks (MANs),
  plastic-fibre and WDM based Local Area Networks
  (LANs) are emerging as "mainstream" opportunities.
  In the case of the DWDM MAN applications, the initial
  focus is on format-transparent multiplexing of many
  different vendor's SDH, FDDI and IP switching products
  on the same fibre backbone. The benefit of this
  approach is that high capacity private networks can
  now be formed and reconfigured, where previously this
  might not have been possible due to insufficient fibre
  and cost issues.
- 100 GBIT/S ALL-OPTICAL PACKET SWITCHING
   In the future, 100 Gbit/s all optical packet switching
   networks are forecast by some researchers. These
   are claimed to be superior to format-transparent
   multiplexing on separate DWDM channels, due to
   the greater flexibility of packet switching compared
   to circuit switching, and due to the trend to IP packet
   switching of all services.
- MIXED MEDIA FIBRE TO THE CURB
   For Access Network applications, Fibre To The Curb
   (FTTC) was identified as a more likely trend than Fibre To
   The Home (FTTH) due to non-technical reasons, such as

the high installation costs of fibre into homes. Customers want high performance (eg, high bandwidth) and low cost, they don't specifically or consciously want "photonics". In some cases, photonics technologies are the only way of meeting the customer's requirements. More often than not, however, the most pragmatic (and optimum) solution uses a mix of photonics and Electronics with Fibre (eg, DWDM), Radio (eg, CDMA) and Copper (eg, XDSL) as a mix of transmission media options.

#### OPTICAL INTERCONNECTS

For high performance computing applications, especially in Defence, technology is advancing towards optical interconnects to reduce bus and inter-processor traffic congestion, and the associated software complexity needed to manage the congestion. Applications include virtual reality and digital signal processing for radar, sonar and optronic video, where very fast tracking, spectral analysis and "needle-in-a-haystack" pattern matching are required. The same technology is also applicable to commercial high performance computing applications, such as medical imaging, geological surveys and weather analysis.

#### **Niche Applications**

Niche opportunities for photonics include applications where alternative technologies may already exist, but where photonics can provide performance improvements or lower cost under specialised conditions. Niche opportunities also include new but specialised applications where there are no practical alternative to photonics.

Examples of niche applications are:

- LOCAL SENSING AND MEASUREMENT Localised sensing and measurement in harsh environments or where greater sensitivity or performance than existing electrical sensors or transducers can achieve. Emerging applications include current sensing in high voltage environments, temperature/strain sensing in high temperature and pressure environments.
- REMOTE SENSING AND MEASUREMENT Remote sensing and measurement where low cost distributed sensors are required, or where high sensitivity and positional accuracy are required.

Applications include multi-point strain measurement on bridges, military smart structures (ships/aircraft), gas leak detection on long pipelines, acoustic surveillance arrays, satellite laser ranging, terrain height / water depth measurement and terrain spectral reflectance mapping.

• *MEDICAL IMAGING AND SPECTRAL ANALYSIS* Three dimensional medical imaging and diagnosis using optical probes and spectral analysis of tissue layers, for applications such as cancer cell detection.

# Australian Industry Position and Opportunities

#### **Australian Photonics Research Standing**

Discussions with overseas organisations familiar with Australia's photonics research activities revealed that Australia does have a high reputation in terms of photonics research and technology development. The following summarises Australia's core capabilities:

#### • FIBRE-BASED TECHNOLOGIES

As outlined in the Technical Findings section, an analysis of Australia's core photonics capabilities highlighted optical fibre and more recently, precision UV writing technologies, as a common theme — a heritage based on over 25 years of research and development in Australia. Applications of this technology include: optical fibre cable, fibre pigtails, couplers and splitters, in-fibre Bragg gratings, circulators, filters, Erbium Doped Fibre Amplifiers (EDFA), Wavelength Division Multiplexers (WDM) and sensors (transducers).

#### • SPECIALISED LASERS

For niche applications, Australia's development and application of lasers is also a core capability, although US Defence research organisations clearly had advanced further in this area due to their level of funding and military need. Applications of this technology include: laser ranging, spectral analysis, local and remote sensing, scanning and cutting.

#### • FIBRE-LASERS

The Photonics CRC's development of fibre-lasers with wavelengths ranging from blue to infra-red combines the above two capabilities. The benefit of fibre laser technologies are that they have both mainstream IT&T and niche applications. As substitute products for semiconductor DFB lasers, fibre-lasers offer an opportunity for Australia to access a market for which Australia has previously had a low standing by international standards.

#### • SIMULATION SOFTWARE

Whist not actually a photonics technology, simulation software developed through the knowledge and experience of our photonics researchers, is another key capability that can be applied to the development of mainstream WDM Network Management Systems.

#### • PLANAR OPTICAL WAVEGUIDES

Planar optical waveguides is a new technology area where Australia is recognised overseas as having important capabilities and strengths. The core capabilities behind this technology area has similar roots to that of Australia's optical fibre technologies. Specifically, pure science skills in optical and plasma physics, materials science and chemistry, with applied science skills in Chemical Vapour Deposition (CVD) and doping processes are at the root of many of Australia's core photonics technologies, and in fact are at the root of semiconductor manufacturing processes.

Applications for planar optical waveguide technologies include just about every application listed above that is currently implemented with optical fibre based components (except for the fibre-cable itself). As such, planar optical waveguides may be a low-cost threat to our existing fibre-based technologies and associated components. Following the lead of large corporations such as Microsoft and Kodak, it is commendable that Australia is a leader in the development of a potential substitute technology for its product base.

Technology areas where Australian research is behind its overseas counterparts include: micro-machining, semiconductor lasers and associated bonding to silicon substrates, external (Lithium Niobate) optical modulators, optical (space division) switching, optical interconnects, and >40 Gbit/s optical time division multiplexing and packet switching. In the case of the US, many of these technologies are still supported by large Defence and Defence-industry funded research and development programs. It is likely that all these areas can be addressed through the new technology developments outlined in the following section.

#### Photonics Research Areas of Potential for Australia

Based on Australia's technology positioning and core capabilities, the following were identified as photonics research areas that are both accessible and offer potential for Australia:

• PACKET SWITCHING ELEMENTS AND PROTOCOLS FOR MANS AND LANS

Building on the MAWSON project being undertaken within the Photonics CRC, and prior research undertaken by PRL on optical packet buffers, Australian researchers could develop all-optical packet switching elements in support of efficient ring-based protocols (such as the buffer-insertion ring protocol) for broadband MAN and LAN applications. Such a project would need an industry sponsor having core expertise in these applications. The involvement of the Broadband CRC as part of a joint-project would benefit both CRCs due to their complementary experience and capabilities.

• OPTICAL ACOUSTIC SENSORS FOR FIXED AND TOWED ARRAY APPLICATIONS

In conjunction with DSTO and a Defence industry sponsor, there is an opportunity to develop distributed, all optical, highly sensitive, acoustic sensor arrays having a broad range of Defence and Commercial applications. Examples include:

- Detection of vessels, such illegal fishing boats and submarines;
- Detection of induced seismic waves for petroleum exploration; and
- Perimeter surveillance networks (Defence establishments, prisons etc).
- INTEGRATED OPTICAL AND ELECTRONIC CIRCUITS (IOECS)
   Planar optical waveguides manufactured from silica or
   polymer materials at relatively low temperatures would
   appear to be Australia's next leading photonics
   technology. The technical benefit of low temperature
   manufacturing is the ability to integrate high-speed or
   low-power CMOS electronic circuits with planar optical
   waveguides to produce integrated "system on a chip"
   devices which enable the development of more
   competitive "system-level" products.

In contrast to the Australian Photonics "PE-CVD" planar optical waveguide processes, overseas competition use

a "Flame Hydrolysis Deposition" process at (1200(C) temperatures which are too high to allow the integration of electronic circuits.

It is possible that many existing fibre-based products (Bragg gratings, fibre-lasers, couplers, splitters, etc) will migrate with time to planar optical waveguide implementations (thus becoming functional elements or standard cells in ASIC terminology terms). To address emerging photonics opportunities in mainstream IT&T and niche applications, it is likely that new functional elements requiring significant initial research (or acquisition through licensing) may be implemented as shown in *Figure 2*. Examples include:

- Electro-optic modulator elements based on new technologies being developed;
- Add/Drop DWDM multiplexer elements;
- Adjustable lenses, reflectors, switches, modulators and sensing elements using micro-machining techniques;
- RF Microwave multiplexing and transmission at frequencies up to 40 GHz for mobile and multipoint distribution applications;
- Erbium-doped planar waveguide lasers and pixel arrays for high performance computer interconnect and Digital Signal Processing applications;
- High-density, optical space-division switching elements;
- Optical Signal Processing elements, including regenerative optical amplifiers and radar pulse stretchers for later integration with high-speed Digital Signal Processors;
- Integration of soliton-type optical pulse generators, pulse multiplexers / demultiplexers and optoelectronic detectors for future 100 Gbit/s IP networks; and
- Optical Packet Address detection elements for future 100 Gbit/s IP networks.

In most applications, fibre-pigtail connections will be required for the IOECs. Also, in some cases, the circular symmetry of fibre-based components offers improved performance over asymmetric planar optical waveguides. A mix of circular/planar technologies is therefore required, and a low-cost interconnection technique will be important (such as the Optical Fibre Clip technology developed by Cambridge Consultants Limited).

In contrast to optical fibre based Photonic components, the long-term benefit of planar optical waveguides in general and IOECs in particular is the potential for high-volume, low cost manufacture using proven techniques developed for the semi-conductor industry.

Based on discussions with researchers at BT Labs, it would appear that a capital outlay totaling approximately A\$10 million over five years is required to build and maintain a state-of-the-art IOEC development and pilot production facility.

It was also evident from discussions with overseas and Australian researchers knowledgeable of our technology position, that while our existing skill-base is of the right calibre, a larger number of Ph.D qualified personnel will need to be employed and/or focused on this area of applied research<sup>2</sup> if Australia is to capitalise on its current position in this technology.

Prospective customers for IOEC components based on "standard" and "application-specific" combinations of the above (and more) functional elements include:

- Australian and overseas companies in the business of developing state-of-the-art photonics products with improved performance, smaller size and lower cost;
- Other IOEC manufacturers through licensing arrangements.

#### **Australian Photonics Industry Standing**

#### Mainstream IT&T Products

Whilst Australia's high research standing in photonics has provided the underlying technologies and components on which Large Enterprises depend to remain competitive, there are as yet no corporate champions in Australia — like Uniphase or Ciena, that are able to invest in building a portfolio of mainstream IT&T system-level products based on these components. Australia appears to have been relegated to being a component supplier only. The purchase of the Australian INDX fibre-grating technology by Uniphase (USA) reflected the increasing worldwide demand for high quality photonics devices for the IT&T market, and the high calibre of Australia's photonics technologies. The same can be said for the purchase of AOFR's coupler, splitter and DWDM technologies by ADC (USA), and the 30% equity taken by Nortel in Photonics Technologies for their circulator, filter and EDFA amplifier technologies.

Unfortunately, since Australia did not and still does not have a Uniphase or Ciena sized photonics company of its own, the sale of INDX and AOFR was the best possible outcome under the circumstances. In both cases, the ongoing technology development and the manufacturing has stayed in Australia and greater global market access has been provided by the US owners. However, Australian industry access to these technologies is now under US rather than Australian control. In the new "global economy" this may not be an issue.

The Mission identified the following (non-exhaustive) list of reasons why Australian technology companies (such as start-ups and SMEs) have in the past, failed to commercialise their mainstream IT&T products, leading to their acquisition by overseas corporations:

- No venture capital funding to support the growth of a single component or product company, or to fund the acquisition of technologies and components needed to build a product portfolio;
- No symbiotic relationship with an established corporate partner or market player through which Australian developed components or products can be sold in volume;
- No overseas sales and marketing teams comprising overseas nationals who know their market and the contacts needed to make a sale;
- No successful role models to which Australian companies can seek advice regarding high technology product commercialisation;
- · Inexperienced management team;
- · Insufficiently differentiated technology;
- Attempting to undertake costly product development over several years, rather than introducing product variants early, followed by incremental improvements; and/or

<sup>&</sup>lt;sup>2</sup> "rather than on highly theoretical research activities that are unlikely to be commercialised by Australian industry", was a comment made by one researcher in the UK.

• Inadequate involvement by the technology champions in product commercialisation (generally only applies to Australian SMEs that license technologies).

Due to the above deficiencies, the Australian photonics industry is still at the lowest level of the vertical integration food chain for the more lucrative IT&T market. Additionally, nearly all the start-ups and SMEs that have survived at this level, have done so by being acquired by an overseas corporation (generally US based) for the purpose of creating their own product portfolios. Nevertheless, there are still advantages of retaining the development and manufacturing operations in Australia, irrespective of who owns them. For example:

- The Australian operations provide a foundation for further growth of the industry, spurring the formation of spin-off companies as an inevitable outcome of this growth;
- Increased management skills formed within the companies serve as role models for start-ups / indigenous SMEs or can be transferred to start-ups and SMEs at a later stage;
- Multi-National Corporations that are linked tightly to Australia's technology base are potential corporate partners or market players for which symbiotic relationships can occur.

#### Mainstream IT&T Systems

These are supplied in Australia to the Telcos (Telstra, Optus, Vodafone, AAPT, etc) via Multi-National Corporations who are selected as Strategic Partners of the Telcos. Systems integration is developed and supplied as a local (Australian) capability, however, the photonics products which form the systems are often imported or manufactured in Australia under license. SMEs must generally go through the Strategic Partners to access the Telcos. Fortunately, many of the Strategic Partners are members of the Photonics CRC, which increases the likelihood that these partners will develop leading photonics products and systems in Australia. Notably, the Strategic Partners provide a ready distribution channel for Australian photonics technologies, products and systems to the world, thus achieving the desired vertical integration in the more lucrative IT&T market.

#### Niche Products and Systems

If we assume that a photonics product does not require all the functions to be present that form the definition of "photonics" (viz, *control, manipulation, transfer and storage of photons*), then a list several pages long could be formed for the number of niche photonics products and systems developed by Australian industry (start-ups, SMEs and Large Enterprises).

For the purpose of this report, only those niche photonics products and systems which employ  $2^{nd}$  generation photonics technologies are studied (the definition of  $2^{nd}$  generation is necessarily vague, but it would generally involve core technologies developed after 1990).

Examples of such products and systems developed by Australian industry include:

- Current sensors (transducers) for high voltage power systems;
- Satellite Laser Ranging systems with "mm" accuracy;
- Confocal imaging systems for tissue scanning in 3D;
- Hyper-spectral imaging systems for remote sensing applications; and
- Towed acoustic arrays (using optical fibre for communications only at this stage);
- Laser Airborne Depth Sounding system (LADS);
- Photonics simulation software programs;
- Vibration/noise sensors for detecting leaks in gas pipelines or for movement detection around the perimeter of a prison;
- Distributed strain sensing systems for bridges
- Special in-fibre gratings for other company's niche products;
- Special optical filters for other company's niche products;
- Special fibres and fibre-lasers for other company's niche products;
- Light curtains for failsafe machine access control.

It is evident that Australian industry can address the above markets at all levels — including Photonic components, products and complete systems. For niche photonics applications, Australian SMEs have achieved the benefits of being vertically integrated, thus resulting in a pool of engineering capability being embedded within the industry.

In terms of Australian industry's standing compared to international competition in niche markets, there are few of the above products and systems that could be considered "outstanding". It would not however, be appropriate to judge which are the best (or worst).

Often a niche market is accessible due to reasons other than having the best technology. Reasons for apparent technology success may include: geographical co-location; better promotion; lower margins; corporate partners with market access; "buy Australian" customer preferences; and willingness to manufacture at a customer's location.

#### **Australian Photonics Industry Opportunities**

#### Mainstream IT&T Products

In contrast to the niche photonics products and systems discussed previously, mainstream IT&T products must "stand on their own" against world-class competition. This is because the high-volume nature and demand for IT&T products results in few barriers to entry (especially in Australia).

The flip-side to this for Australian industry, is the opportunity to export high-margin IT&T products in volume to a world market that is 50x the size of the Australian market. However, to successfully address the lucrative IT&T market opportunities with vertically integrated products and systems, Australian industry will need the best photonics technologies available.

As a new global player on the block with access to venture capital funding, Australian industry will need to follow the lead of US corporations. Access to the best photonics technologies will require a mix of local technology development (where Australian core capabilities permit) and overseas technology licensing (where Australian capabilities fall short of world-class or cannot be developed within the window of opportunity).

With access to the required photonics technologies, an Australian start-up company or SME will need to develop products that offer a short time-to-market. The company should have a strategic vision of its future products, with a incremental product evolution towards that end. Following each product launch, the profits from sales must be fed back in their entirety to fund the growth of the business and the R&D necessary for the next product variant.

At some point in the company's growth, there may be a need for further investment by a Large Enterprise having complementary products, or for a merger with other SMEs to grow the company into a Large Australian Enterprise in its own right. This is often the point at which the venture capitalists will make an exit.

Given that all the necessary commercial criteria are met, the following product opportunities exist in the IT&T market, and should be accessible by Australian industry. The products are ordered in accordance with the evolutionary product strategy described above.

• FIBRE LASERS

There is an opportunity made possible by the Photonics CRC's development of fibre laser technologies, for a Photonics start-up company to develop and market a range of DFB fibre-laser products of various wavelengths. These products can substitute for existing DFB semi-conductor lasers where external modulation is used.

WAVELENGTH CONVERTERS FOR DWDM

This is a product opportunity that involves the integration of a range of photonics components, including fibre lasers, Lithium Niobate modulators and electro-optic receivers. Such a product would permit the connection of off-the-shelf SDH and FDDI products for example, to a multi-channel DWDM backbone for point-point applications.

• DWDM ADD/DROP MULTIPLEXERS AND WAVELENGTH CONVERTERS

Through the integration of DWDM Add/Drop multiplexer components with the Wavelength Converter products, a new product variant is formed which permits distributed access of SDH and FDDI products at multiple nodes, to a DWDM backbone network (trunk or ring). Such a product is at the level of vertical integration that it needs to be managed. Consequently, a processor, OA&M software and a outof-band management channel will need to be added to complete the product. As part of the management channel develop-ment, a packet switching protocol is required. For ring applications, a FDDI protocol could be used. For trunk applications, a polling protocol is the simplest.

- OPTICAL AMPLIFIERS FOR OUTSIDE PLANT INSTALLATIONS This is another product opportunity that involves the integration and packaging of a range of Photonic and electronic components, including fibre lasers, add/drop DWDM components for out-of-band management, electro-optic receivers, a processor, a packet switching protocol and software for network management purposes.
- NETWORK MANAGEMENT STATION SOFTWARE DRIVERS Software drivers specific to the DWDM Add/Drop Multiplexer (ADM) and Optical Amplifier (OA) products will need to be developed to run on a industry standard Network Management platform such as HP OpenView. The graphical user interface can then be used to manage a trunk or ring network comprising multiple ADM and OA products. The NMS can interface to the DWDM network via a Ethernet or FDDI LAN.
- OPTICAL CROSS CONNECT SWITCHES
   As for all the above products, this is a product that
   can be sold by itself, or integrated into a trunk or ring
   network. Once again, it will require the integration of
   several components, including space-division optical
   switching and network management.
- BROADBAND PACKET ROUTERS

This is the first step away from circuit-switched DWDM towards very high bit-rate IP-based packet switching. A joint development with a packet router product supplier is recommended. For example, Ciena have joint ventured with Cisco for this purpose. The long-term target is 100 Gbit/s, however, an initial product release at 10 Gbit/s is more achievable in the medium-term. As research backing to the data networking industry, the MAWSON Photonics research project could be directed towards this requirement. Acceleration of the MAWSON project could be achieved through collaboration with the Broadband CRC.

• IOEC COMPONENTS

Due to the Photonics CRC's strength in low-temperature planar optical waveguide manufacture, Australia is in a prime position to develop the mixed Photonic and Electronic technologies and IOEC components needed to meet a range of system requirements. Australia will need to coordinate and integrate its technologies and management skills at all levels to achieve and commercialise this opportunity of strategic importance. A scenario for the development and commercialisation of IOEC components and associated products could involve:

- Photonics research & technology development activities — including the development of ASIC design libraries having photonics components as standard cells;
- Formation of a start-up company to design and manufacture Application Specific IOECs to enable Australian industry to develop new products and systems. Ideally, the semiconductor manufacturer
   Quality Semiconductor Australia who until recently, specialised in electronic ASIC design and manufacture, would be involved with the start-up company;
- Volume production of IOECs for the mass market may require licensing or off-shore manufacture, with the Australian start-up providing pilot production facilities; and
- Development by Australian industry (SMEs and MNCs) of world-competitive products based on the IOECs.
- IOEC BASED PRODUCTS

IOECs provide the benefits of higher performance and lower cost for products comprising mixed Electronic and Photonic technologies. Mainstream IT&T and niche product applications include:

- Fibre To The Curb Access Units (with XDSL on copper or CDMA radio to the home);
- Fibre To The Home Wall Units (with wireless communications within the home);
- Metropolitan Area Networks (DWDM Add/Drop Multiplexer & IP switching products);
- Plastic-Fibre and Wireless (Radio or IR) Local Area Networks and Home Networks;
- Optical Interconnect devices for communications within equipment racks, circuit cards and processing devices; and
- Sensor sub-systems, specifically those products that interface optical sensor networks to electronic processing and measuring equipment.

#### Niche Products and Systems

Australian industry requires little external direction to address niche product and systems applications. This is an area where it appears to find its own way. Nevertheless, some opportunities to be considered are:

- All-optical acoustic arrays (fixed and towed) for Defence and Commercial applications;
- Radar pre-processor products using optical pulse stretching techniques;
- Smart Structures for military aircraft, mine hunter vessels, etc;
- Continued development of current and voltage sensors;
- Continued development of strain and temperature sensors;
- Continued development of surveillance systems;
- Continued development of laser-ranging systems;
- Multi-wavelength solid state laser systems for various spectral analysis applications (medical, forensic, remote geological, agricultural, environmental and Defence sensing).

# Technical Findings

# **Technical Findings**

This section includes a summary and analysis of the International Benchmarking Data derived from information presented in the Mission Visit Report. An overview is then provided of the main photonics application areas for which Australian industry is or can be involved. Finally, based on discussions with the organisations visited, cyclic R&D processes are presented for career advancement and technology & product development success in fastmoving markets.

# Vertical Integration Reference Model

The level of technical maturity and commercialisation of the photonics industry in Australia compared to the rest of the world, is represented by its current position or level in the vertical integration "food chain". As illustrated in *Figure 1*, this technology based food chain is used as a reference model for this report.

#### **Observation 1**

Through both general observation and analysis of the following International Benchmarking Data, it was found that Australia is still at the lowest level of the vertical integration food chain for the more lucrative Information Technology & Telecommunications applications of photonics. Only in niche applications, such as sensing and medical, are Australian developed photonics technologies being commercialised by Australian Industry at all levels.

## Presentation of International Benchmarking Data

The technical maturity of the photonics technologies, products and systems identified and discussed during the Mission are tabulated in *Figure 2* and cross referenced to the organisations involved in these activities. *Figure 2* therefore summarises the International Benchmarking data used to compare Australia's relative position in the photonics industry.

To assist in identifying industry positioning and technology trends, the organisations visited are grouped into: Universities/Standards Bodies; Small to Medium Enterprises (SMEs); Large Enterprises; and Customer Research organisations. Similarly, technologies are grouped into: Generic Capabilities and Photonics Components and Communications & Industrial applications (including sensing and medical).

Shading is included as an additional dimension to *Figure 2* to correlate industry positioning and technology trends to the vertical integration model.



medium-shading indicates technologies being researched or integrated into products.

light shading indicates products that can be sold separately or integrated into systems.

solid shading indicates systems that are being trialled or installed

The total number of organisations visited that are involved in each technology is shown in the 3<sup>rd</sup> last column of *Figure 2*, labeled "World". The figures in this column indicate the level of commonality between each organisation's technical activities. It would be misleading to suggest that these figures are representative of the market potential of a given technology, especially given the small sample size of the study. However, based on the premise that the most important technologies will be investigated by more organisations, it is possible to draw some conclusions from this information.

For comparison, two columns labeled "Australia" and grouped under University/Government and Industry/Customer Research, are included in *Figure 2* to indicate Australia's involvement in each technology area and hence its current level in the vertical integration food chain.

# General Analysis of International Benchmarking Data

#### Observation 2

There are currently many areas in photonics which are at an immature stage in their development. This gives Australia the opportunity to invest in the development and commercialisation of these technologies and applications while the window of opportunity is still open. The level of immaturity generally in photonics technologies is reflected by the small number of lightly shaded and solid squares in *Figure 2*. Australia has relatively more medium shaded squares than the combination of organisations visited, indicating that Australia has well developed technology and component capabilities — the essential requirements for vertical integration, but insufficient emphasis on developing the products needed to achieve this integration. Mainstream communications applications are an area where Australia is especially weak in commercialising its photonics technologies. This highlights a lack of focus by Australian industry on photonics product and systems development for the lucrative telecommunications market. Some reasons for this are presented here and in the Commercial Findings section.

The following sections summarise the vertical positioning and technology focus of each of the organisational groups and technology groups listed in *Figure 2*. Interactions between organisational groups are discussed to highlight the mechanisms for technology development into products & systems. Comparisons are made with the equivalent organisations in Australia. Interactions between technologies are discussed to highlight trends that Australian industry can lever off. The analysis is based on a synthesis of the International Benchmarking Data (*Figure 2*) and qualitative information drawn from the detailed Visit Reports.

<ul> <li>Products &amp;</li> <li>Systems</li> <li>Type of Organisation</li> <li>Organisations Visited</li> </ul>			s Angeles Universities s Angeles Bodies L Lader L Lade			Cambridge University UK	Cambridge Consultants Ltd Small to UK Atmosphere Networks Enterprises USA New Focus USA Claine USA			USA	Lucent Technologies Large USA Ericsson Enterprises Sweden NEC Japan Hewlett Packard USA				British Telecom Labs Customer UK		All the above Organisations World	University & Gov't Research Organisations	Industry and Customer Research & Development Australia	
Flip-Chip InGaAs/InGaP Bonding Micro-Machining Planar Optical Waveguides (POWs)			1 1 1	1 1	1	1 1	1 1					1 1	1	1		1 1 1		m 9 6	ia	j
1550nm Fibre Lasers Integrated Optical & Electronic Circuits (IOECs) Optical Interconnects & Pixel Arrays Terabit/s DWDM & OTDM >40 Gbit/s OTDM		Generic Capa	1 1	1	1 1						-1	1 1 1 1	1 1	1 1 1	1 1 1	1 1	1 1 1 1	6 5 5 <b>8</b> 5		
Solitons (Fempto-sec Pulses) Optical CDMA Devices & Networking Optical Signal Processing RF Microwave & CATV on Fibre 1310nm Fibre Lasers		Generic Capabilities and Photonic Components	т т т	гı						1	1	1 1	1	FI		1 1 1	1 1	2 6 5 1 3		
Photodiodes and Integrated Receivers Special Purpose Optical Fibres V-Groove Optical Interconnects to POWs External Optical Modulators (LiNbO <sub>3</sub> , Abs.) DWDM Muxes, Filters, Splitters, Circulators, etc Optical Switching Devices Optical Sensor Devices (current, strain)	-	omponents	1 1 1	1	1 1 1 1	1	1		1 1 1 1	1		1 1 1 1 1 1	1 1 1 1 1	1 1 1 1 1	1 1 1 1 1	1 1 1 1	1 1 1 1	2 7 9 8 10 3 10		
Infra-Red Networks (LAN & Home) Plastic Fibre Networks (LAN & Home) Optical Amplifiers for Network Installations In/GaAs/P Laser / VCSEL Devices				г	1 1				1	1	H	1 1	1 1	1 1 1	1 1 1 1	1 1	1	8 9 2 2		
FTTH Networks IP over WDM "Internet-2" Protocols DWDM MAN/LAN Networks DWDM Trunk & Oceanic Networks OA&M Management of DWDM	Communications	Applications									1 1 1 1		1	11	1 1	1 1		5 4 4 6 4		
Power (Voltage / Current) Sensing Systems Surveillance Systems (Land & Underwater) Smart Structures & Systems (Civil/Defence) High Power Laser Systems High Power Lasers (Medical, Defence etc) Integrated FTTC / MAN and XDSL	Industrial	ations			1		1	1				1 1	1	-1		<b>1</b>	1 1 1 1	63211		

Figure 2. International Benchmarking Data.

## Analysis by Organisational Grouping

#### **Universities/Standards Bodies**

#### **Observation 3**

Australian Universities are as good as overseas Universities in most photonics technology areas. However, US-based Universities still benefit by strong Defense funding support and close development relationships with Defense Industries. Dual-use programs now enable technology to diffuse into commercial applications with short-term returns. Overall, the University and commercial environments overseas are more conducive to forming spin-off companies that move the photonics technologies up the food chain into the products and systems needed to sustain the industry.

As for Australian Universities and Government Research Organisations, the three overseas Universities visited, and the US National Institute of Standards & Technology (NIST), were primarily focused on research rather than product or systems development. Like Australia, the overseas research organisations also had close links with their local Industries. Unlike Australia, the Universities visited in the USA were still heavily funded by and directed to meet the application requirements of the US Department of Defense and associated Defense Industries. Dual-use programs now allow the technologies developed to be spun-off into commercial products and systems which offer repeat sales with short-term returns.

In terms of technology focus, there were few technologies for which overseas University research organisations were well ahead of Australia's Universities. The exceptions were in semiconductor lasers, optical interconnects, optical signal processing, micro-machining and high bit rate (>40 Gbit/s) optical transmission. In some areas, such as long-distance soliton transmission, Australian Universities were ahead of their overseas counterparts. However, as pointed out during the visits to BT Labs and NRL, long-distance soliton transmission is no longer considered a practical technology for the near-term. It does however, have application to the generation of short (fempto-second) pulses for future 100 Gbit/s packet networks. Like the Australian INDX and Virtual Photonics start-up scenarios, the overseas Universities have also spun-off startup companies (SMEs). However, the difference to Australia is the rate at which start-up companies are spun-off. For example, the Optoelectronic Computing Systems Centre at the University of Colorado in Boulder has spun-off 14 startup companies in recent years. This indicates that Australian Universities are either less willing to spin-off start-up companies, or find it difficult to do so due to the Australian commercial environment.

#### **Small to Medium Enterprises**

#### **Observation 4**

Overseas countries are well ahead of Australia in terms of new or established SMEs commercialising the latest generation of photonics technologies into products & sub-systems. Overseas SMEs achieve this through collaboration with Universities, technology licensing, focused or niche technology development and through networking with other SMEs.

Referring to *Figure 2*, the high proportion of lightly shaded squares associated with the SME grouping highlights the overseas SME focus on product, rather than technology development. In comparison, the small number of Australian Photonics products (medium-shaded squares) is in stark contrast to the level of Photonics research undertaken in Australia (medium-shaded squares). Only in niche photonics areas such as sensing systems (eg, smart structures) and high-power lasers is there any evidence of vertical integration and commercialisation by Australian SMEs.

The overseas SMEs visited were focused on the development of component products that could be sold in volume to larger product developers, systems integrators and telecommunications carriers (telcos). There were however, wide variations on the products offered. For example, Cambridge Consultants' "product" is really a low-cost fibre connection technology that can be licensed. At the other extreme, Ciena's DWDM add/drop multiplexer and optical amplifier products are configured and sold as sub-systems. Ciena's sub-systems are marketed as "products", perhaps to give the appearance of being low-down in the vertical integration food chain, thus appearing to be less of a threat to the larger enterprises. Since the overseas SME's were focused on products, they either: relied on their ties with Universities to access new technologies (eg, Atmosphere Networks and the Australian Broadband CRC); or networked with other SMEs who could provide the technologies they needed (eg, Ciena with Uniphase); or licensed technologies and undertook further technology development, but in a very focused or niche area (eg, Galileo with BT technology). The latter scenario also applied to Ciena during its formative years (General Instruments' technology).

#### Observation 5

In principle, the commercialisation approaches adopted by overseas SMEs could be used by Australian SMEs to exploit the wide base of photonics capabilities and technologies available. The SME networking approach may however, be thwarted by the spate of Australian SME acquisitions by large overseas corporations. It is often not in the interest of large corporations to help create an industry (whether in Australia or their home country) that may eventually compete against them.

In benchmarking Australia with the overseas organisations visited, one of the most notable deficiencies is the lack of Australian industry-developed products based on the latest photonics technologies available. Furthermore, the Photonic products that have been developed (eg, fibre-based gratings and splitters from INDX and AOFR) now belong to US Corporations (Uniphase and ADC respectively).

In comparison to the latest photonics technologies, the 1<sup>st</sup> generation of optical fibre-based technologies developed in Australia and overseas 20 years ago, have resulted in a gamut of indigenous and multi-national Australian industry developed products that are now sold locally and exported. Examples include: Fibre-optic 1 GHz Analog CATV networks sold into China, FDDI-2 LANs sold to Singapore for ships and to the USA for military aircraft, fibre-optic CCTV surveillance and SCADA data networks. Note that only 2<sup>nd</sup> generation and the most recent of the 1<sup>st</sup> generation photonics technologies & products have been included in *Figure 2*.

As for the latest generation photonics companies and products, many of the Australian SME's and their 1<sup>st</sup> generation fibre-optic products have similarly fallen into overseas corporate hands (eg, Fibernet takeover by AMP, AWA Transport & Communications takeover by Plessey S.A., JNA takeover by Lucent). These overseas acquisitions have both benefits and drawbacks. The benefits include access to a broader market base and corporate R&D funds. The drawbacks include loss of Australian control and hence, the ability or desire to network with other Australian SMEs. As for the latest generation photonics technologies, the 1<sup>st</sup> generation technologies were often developed through Australian Government grants, Telstra R&D contracts and Defence-Industry funding.

#### **Large Enterprises**

#### **Observation 6**

Outside Australia, Large Enterprises depend on their own core photonics research and technology development to differentiate their computer and communications products and systems. In contrast, there are no indigenous Australian companies that have achieved the same depth of technology and vertical integration. Only through access to a pool of photonics technologies, business networks and VC funds can Australian SMEs hope to create virtual Large Enterprises that can develop and successfully market world-class Photonics products and systems.

Three of the four Large Enterprises visited exhibited total vertical integration from computer and communications technologies to associated products and systems. The only exception was HP who tended to stop at the product level, although like Ciena's products, some HP products are verging on sub-systems due to the number of components involved.

Unfortunately, Australia no longer has any indigenous enterprises involved in the mainstream computing and communications industry, that could be considered "large". All large enterprises in Australia that are involved in the development of photonics products and systems for the mainstream markets, are multi-national corporations. Possible candidates could have evolved from Telstra or BHP, however, Testra is becoming more of a service provider than a technology developer, and BHP are again focused on their core businesses (as evidenced by their sale of AOFR to ADC).

The results presented in the last two columns of *Figure 2*, are consistent with the fact that many Large Enterprises based in Australia rely on the Australian Photonics CRC and/or their overseas Research Laboratories for most of their photonics technologies. The exceptions are where a multinational corporation has taken over an Australian SME and

has retained the Australian photonics technology base (eg, Uniphase/INDX and ADC/AOFR). It is not yet clear whether future photonics products and systems developed in Australia by large enterprises will be based on technologies developed in Australia or by their Photonics Research Laboratories outside Australia.

Irrespective of what the large enterprises do with the photonics technologies developed in Australia, there is scope for Australia's SMEs to exploit this technology base to develop world-class products and systems. A broad technology and product base equivalent to that of a Large Enterprise can be achieved through the networking of fastmoving SMEs with access to Venture Capital (VC) funding. As evident from several local and international papers presented at the World Innovation & Strategy Conference in Sydney in August 1998, business networking is becoming a world-wide trend. This trend reflects the needs of SMEs who hope to unite and compete against the large enterprises who continue to get larger (and possibly slower) through mergers and acquisitions. It is also feasible that a successful Australian SME network could grow to become a large enterprise through a merger of the SMEs involved.

#### **Customer Research Organisations**

#### **Observation 7**

Like overseas Customer Research Organisations, Australian organisations such as Telstra and DSTO are a key resource for developing "customer-focused" technologies and systems that can be licensed to Australian industry for local sale and export. Similar organisations with lesser research facilities (eg, Optus, Energy Australia, Transgrid, State Rail & RTA) can achieve the same result by providing market guidance and infra-structure projects to Universities/CSIRO, SMEs and Large Enterprises.

Customer Research Organisations, such as British Telecom (BT) Research Labs and US Navy Research Labs were generally focused on technology and systems development, but not on product development. This is evident from the lack of lightly shaded squares against this grouping in *Figure 2*. Product development was generally undertaken by their industry partners. The reason for undertaking research and the nature of the research varies with each type of customer organisation. As one might expect, the technology areas addressed by these two organisations were almost mutually exclusive. The only areas of common research were: >40 Gbit/s OTDM; Integrated Optical & Electronic Circuits; Optical Signal Processing; Photodiodes & Integrated Receivers; and Optical Amplifiers. These areas are therefore ideal candidates for dual-use (commercial & defence) development programs.

The reasons for customer organisations undertaking research, technology and systems development were as follows:

Like Telstra, BT need to undertake technology evaluation to be an "informed purchaser". Beyond this basic need, BT also supports fundamental research and technology & systems development to give them a competitive edge against other emerging carriers. BT's technologies are now being commercialised through licensing arrangements (eg, Galileo's 1310mn fluoride fibre amplifiers) and through startup companies that spin-off from BT (a revived initiative that previously failed). Systems, such as Fibre To The Home (FTTH) and Curb (FTTC) are also being developed and trialed to offer new services and thus maintain BT's competitive edge.

Like DSTO, US Navy Research Labs also need to undertake technology evaluation to be an "informed purchaser". However, in contrast to commercial organisations such as Telstra and BT, Defence research, technology and systems development are driven by a fundamental need (and a lot more funding) to provide the best technologies and systems needed to win a conflict or war. Once developed, these are licensed to local Defence industries to develop products and systems for local use and export (with limitations).

Examples of Defence Photonic systems developed by US Navy Research Labs include: high-power lasers (eg, countermeasures and weapons); smart-structures (eg, mine-hunter ships and fighter aircraft); and surveillance systems (eg, underwater fixed and towed arrays).

In Australia, 1<sup>st</sup> and 2<sup>nd</sup> generation photonics technologies and systems developed by DSTO and Australian Industry for Defence and Industrial applications include: Infra-red sensing technologies, fibre-optic LAN/PBX networks (eg, FDDI-2 / MILNET); laser ranging systems (eg, LADS - Laser Airborne Depth Sounder); acoustic fibre sensors; and smart structures for fighter-aircraft, high temperature pressure vessels and bridges. Commercial 1<sup>st</sup> and 2<sup>nd</sup> generation photonics technologies and systems developed in Australia by Telstra Research Labs (TRL) and Telstra's strategic (multi-national) partners include: FTTH (eg, Alcatel MACNET); FTTC/ADSL (NEC Trials); and fibre-optic MAN networks (eg, Alcatel / QPSX Fastpac).

Other customer organisations that would fall within this grouping include: competing Telcos; Electricity Companies; Rail and Road Authorities. Not all these customers have research facilities of their own. In such cases, relationships with photonics Research Organisations and industry are essential to the development of photonics technologies, products and systems which address real customer needs. Furthermore these customer organisations can provide the necessary infra-structure to trial the photonics products and systems that are developed by industry partners. The development of current sensing products for high-voltage power systems is an example for which Transgrid, ABB and the Photonics CRC are involved.

## Analysis by Technology Grouping

The technologies listed in *Figure 2* are loosely grouped into Generic Capabilities and Photonics Components towards the bottom and Applications towards the top. The Applications group is further sub-divided into Communications and Industrial applications. The former applies mainly to Telecommunications customers, however, both sub-groups may apply to Defence customers. The following analysis looks at technology relationships and trends within and between these groupings, with a focus on the core-strengths and relevance of Australia's Photonics Research and Development.

#### **Generic Capabilities and Photonic Components**

#### **Observation 8**

Australia's core photonics technology capabilities were developed into products over a 25-year cycle of Basic Research & Development. These capabilities include: Pure Science skills in Optical & Plasma Physics, Materials Science and Chemistry with Applied Science skills in Chemical Vapour Deposition and doping processes, specialised Optical Fibre drawing and manufacturing processes and UV writing of Gratings into Optical Fibres. Resultant component products include splitters, filters and sensors. Future products that could be readily developed and marketed by Australian start-ups or SMEs, include Fibre-Lasers and Optical Amplifiers. The generic capabilities and component technologies listed in *Figure 2* were grouped with those producing saleable component products at the top and capabilities towards the bottom. The technology areas where component products are maturing (whether sold separately or as part of a integrated product) often showed a high-count in the column labelled "World". These products can be summarised as follows:

- Photodiodes and Integrated Receivers;
- V-Groove based Optical Fibre Interconnects for Planar Optical Waveguides;
- DWDM Muxes / Filters, Splitters (Couplers) and Circulators;
- Optical Amplifiers for Network Installations;
- Semi-conductor (In/GaAs/P) Lasers and VCSEL Devices;
- External Optical Modulators (LiNbO3, Absorption);
- Optical Switching Devices;
- Special Purpose Optical Fibres; and
- Optical Sensor Devices (current, strain).

Of the above technology areas, Australia currently supplies only five component-level products to the market. These are highlighted in the above list.

If we look more deeply into the core-capabilities and technology areas that led to these products, it is in pure science skills in optical & plasma physics, materials science and chemistry, plus applied science skills in the development, manufacture, manipulation and assembly of standard and specialised *optical-fibre* based components.

Looking deeper again, Chemical Vapour Deposition (CVD) and doping processes are at the root of Australia's Photonics component technologies. UV writing of Gratings into Optical Fibres was a more recent development. These core photonics capabilities were developed in Australia over a 25-year period of basic Research and Development. Australia has not applied the same level of R&D investment to any of the other technology areas listed above, and the resultant lack of Australian photonics products reflects this fact.

Given the above optical-fibre technology-base, there are two product areas that Australia could quickly move into and expect to capture a reasonable market share:

- Fibre Lasers; and
- Optical Amplifiers (fiber-based).

Since these products are just components in large, distributed sensing systems and communications systems, they are non-threatening to the Large Enterprises addressing these markets. Furthermore, since these are generic products that have a broad range of commercial, industrial and Defence applications, it would not make economic sense to license the product designs to any one multi-national corporation. Instead, they are the kind of products that may be readily developed and marketed by Australian start-ups or existing SMEs, and purchased by the multi-national corporations in Australia or overseas, for local use and export as part of their own products and systems. Start-ups and SMEs aiming to develop and market these products should be ideal candidates for VC funding.

#### **Observation 9**

Australia is well positioned to develop integrated photonics products based on its new Planar Optical Waveguide technologies and established Optical Fibre technologies & capabilities. Furthermore, Australia's Planar Optical Waveguides employ unique, low temperature manufacturing processes which enable the development of fully integrated Electronic, Electro-Optic and Optical Waveguide products . These are the technology areas exhibiting greatest collective focus by the organisations visited.

If we focus on trends in photonics technology development, it can be seen from *Figure 2* that the areas of greatest collective development of new or improved technologies by the organisations visited are (represented by the number of medium-shaded squares):

- Planar Optical Waveguides (9);
- Integrated Optical and Electronic Circuits (8);
- V-Groove based Optical Fibre Interconnects for Planar Optical Waveguides (7);
- Micromachining (6);
- RF Microwave and CATV on Fibre (6);
- >40 Gbit/s OTDM (6);
- Terabit/s DWDM & OTDM (5);
- Optical Signal Processing (5);
- Optical Interconnects & Pixel Arrays (5);

- Optical Switching Devices (5);
- Photodiodes & Integrated Receivers (5);
- 1550nm Fibre Lasers (5) and Optical Amplifiers (4);
- DWDM Filters, Splitters & Circulators (4); and
- External Optical Modulators (4).

Areas of either high product maturity, low priority or niche research included:

- Semiconductor Lasers (3);
- Flip-Chip Bonding of Semiconductor Lasers to Planar Optical Waveguides (3);
- Solitons (3);
- 1310nm Fibre Lasers (2);
- Optical Sensor Devices (1); and
- Optical CDMA Devices & Networking (1).

It is noteworthy that the top four technology areas listed above are important to all the technologies that follow. As the density of wavelengths and bit-rates increase, the need to manipulate and process signals in the opticaldomain increases. Whilst optical fibre as a signal processing medium has served us well to-date, it will be Planar Optical Waveguides which perform this function in the future. This is because they are more readily integrated and manufactured in volume compared to Circular Optical Waveguides (ie, optical fibres).

The need to connect Planar Optical Waveguide components to Electro-Optic components via low-cost fibre-pigtails, is currently being resolved through new V-Groove coupling techniques, such as the "Optical Fibre Clip" technology developed by Cambridge Consultants. Such coupling devices require very accurate alignment of the fibre-pigtail "core" which is proving difficult with standard telecommunications fibre. Again, an opportunity exists for Australian industry to leverage its core-capabilities by developing high-quality optical fibre-pigtail products for the emerging Planar Optical Waveguide market. It is likely that this development will be undertaken by the Photonics CRC.

In the longer term, increased performance and reduced cost of components requires the integration of Electronic, Electro-Optic and Planar Optical Waveguide components. This is one of the most important areas of research being undertaken by the organisations visited.

EMERGING INDUSTRIES 51

Product

To Australia's benefit and credit, the Photonics CRC is recognised by several overseas research organisations as having a low temperature Planar Optical Waveguide manufacturing process that is superior to other hightemperature processes. Only through a relatively low temperature process can the Electronic and Electro-Optic components be integrated in the future. The Photonics CRC have already demonstrated this capability by integrating a silicon PIN Photodiode Detector with a Planar Optical Waveguide. In the future, it is feasible to have a common silicon substrate with CMOS VLSI electronics, electro-optic devices, external optical modulators, optical waveguides, filters, splitters, V-grooves, optical fibre clips and special optical fibre pigtails, all integrated into a single packaged product (system on a chip).

If we seek out the roots of Australia's technology capabilities that brought us to this point, we will again identify the same pure science skills in optical & plasma physics, materials science and chemistry, plus applied science skills involving Plasma Enhanced Chemical Vapour Deposition (PE-CVD) and doping processes and UV writing of Gratings in Silicon substrates.

If we go back even further, we will find that Australia's first CVD capabilities were developed more than 25 years ago in the manufacture of electronic integrated circuit components. These core capabilities have been fostered through Quality Semiconductor Australia at Homebush and through Australia's photonics research activities. These capabilities will go "full-circle" with the integration of Electronic, Electro-Optic and Planar Optical Waveguide components.

#### **Communications Applications**

#### **Observation 10**

Australian photonics research is focused more on component-level products than system-level products for Telecommunications applications. Given the disciplines and capabilities required, it may be unrealistic to expect more than this. If system-level products are to embody the best of Australia's Photonics and Broadband Switching technologies, then inter-CRC collaboration in the form of joint projects is essential to creating a vertically integrated industry in Australia. In terms of market focus, products for FTTC, MAN and LAN applications would utilise Australia's photonics and Broadband capabilities to the fullest. In the communications area, the most mature photonics technologies have been integrated into systems and applied to Dense Wavelength Division Multiplexed (DWDM) Trunk and Oceanic Networks. Operations Administration & Maintenance (OA&M) Management of DWDM is an essential sub-system requirement. This market has been driven by the need for greater capacity to service the growing Internet traffic. This traffic-level was not allowed for in the 1<sup>st</sup> generation fibre-optic trunk networks.

The next most important areas of communications system development are for Fibre-To-The-Curb (FTTC) and Metropolitan Area Network (MAN) applications. Fibre-To-The-Home (FTTH) is still on the agenda, but is more research-oriented at this time. In fact, FTTH may not be commercialised for at least 10-15 years due to installation rather than technology issues.

Plastic fibre and Infra-red technologies for bit-rates up to 2.5 Gbit/s are under development for Local Area Network (LAN) applications. Networks and products based on these technologies may eventually displace existing category-5 twisted-pair networks and products. In the transition phase, there will be an opportunity for protocol converter boxes between them.

The transmission of Internet Protocol (IP) traffic directly over WDM (or DWDM) is an area of considerable research focus. The aim of this research is to reduce traffic congestion and cost by eliminating unnecessary protocol layers and framing. This could result in the elimination of SDH/SONET as a multiplexing protocol for the backbone networks. IP switching products are also emerging and these could eliminate the need for ATM and PBX switching in the future.

Unfortunately, Australia is not as actively involved in the research and development of the above application areas. There have been some FTTH, FTTC and MAN trials but very little real product and systems development. The only products that have come close, are the QPSX MAN product (originally marketed as Fastpac by Telstra), and a 622 Mbit/s ATM Ring product recently developed by Atmosphere Networks — a spin-off from the Broadband CRC.

In contrast to the above, Australian photonics' projects are more focused on component-level research and associated product development. The MAWSON project funded by the Photonics CRC was intended to rise above this component focus, however, closer examination reveals very little industry direction for the project. This situation could be overcome by providing real applications to drive the project direction and joint research with the Broadband CRC to bring valuable protocol and switching experience to the project.

#### **Industrial Applications**

#### **Observation 11**

In-line with Australia's traditional leaning towards "niche" markets, Industrial applications are an area where Australian SMEs are achieving vertical integration, from photonics technologies to products & systems. These technologies can be further exploited by SMEs for Defence applications with support from Defence sponsors, Large Enterprises and through closer collaboration with DSTO in photonics R&D activities.

The industrial applications listed in *Figure 2* did not form a large enough sample size to allow any serious conclusions to be drawn from the table itself. Most conclusions will therefore be drawn from the visit reports and other studies undertaken before and after the Mission.

The most notable observation is that this is a "niche" application area where Australia is achieving vertical integration of several photonics technologies. Strain sensor systems for example, are being developed by an Australian SME for bridge monitoring applications. These sensors use similar in-fibre Bragg gratings to that developed in Australia for the mainstream DWDM communications market.

An area of technology and product development where Australia appears to be ahead is in current sensing for highvoltage applications. Unfortunately, a visit to ABB in Sweden could not be organised for this particular Mission, so there was no overseas input into this analysis. Whilst ABB are working with the Photonics CRC, it is understood that they are also tracking other technologies, such as those being developed through their subsidiary companies in Canada and the USA. It is not yet clear which of these technologies will be adopted as ABB products and marketed internationally.

Laser ranging, optical scanning and spectral analysis systems are another technology area where Australian SMEs are providing vertically integrated solutions. Applications include:

- Satellite Laser Ranging: (eg, WESTPAC-1 used to measure movements in the earth's surface to an accuracy of millimetres)
- Water Depth mapping: (eg, LADS - Laser Airborne Depth Sounding System)
- Surface Spectroscopy: (eg, HYMAP Airborne Hyperspectral Imaging System for mining, forestry, environmental and Defence applications)

In contrast to the communications applications, only two of the overseas organisations visited (Cambridge Consultants and US Navy Research Labs) were involved in industrial applications. Notwithstanding this, the visit to NRL indicated that their research and development was more advanced than any similar R&D being undertaken in Australia for applications such as Surveillance Systems, Smart Structures and Very High Power Laser Systems.

Optical fibre towed arrays for example, are known to exist for both submarine detection and petroleum exploration, however, such arrays generally use fibre-optics for communications purposes only. NRL have taken their research further to develop all-optical fixed and towedarrays that employ fibre as both an acoustic sensor and as a transmission medium for the acoustic signals. They have licensed the towed-array technology to Litton Corporation for petroleum exploration applications.

Unfortunately history continues to repeat itself, since the fibre-based acoustic sensing technology developed by NRL was previously demonstrated 10 years ago by both AWA Research Laboratory and AOFR, but was not commercialised due to inadequate co-operation in this area, between DSTO and industry researchers.

Based on recent discussions with NRL and DSTO, and through knowledge of current Defence industry activities in Australia, there is again, a strong case for the development of photonics based surveillance systems in Australia. Optical fibre arrays can be developed for both towed and fixed sensing, for Defence, Industrial and Mining applications. With the support of Australian Defence sponsors and DSTO, vertical integration could be achieved by Australian SME's supplying specialised photonics sensor components and products to Large Enterprises that are experienced in Defence systems integration and project management.

## **Technology & Product Development Cycles**

#### New Career Cycle for R&D Professionals

Discussions with Hewlett Packard Labs amplified the trends to shorter product life cycles and the hence the importance of reducing the time-to-market, from basic research through to technology and product development. This need translates to a new career cycle for R&D.

#### **Observation 12**

It is no longer possible for researchers to simply throw their technologies "over the wall" to the development group and hope that a product champion will pick them up and produce a product. Instead, it is now important that the researchers take "ownership" of the development tasks and follow their technologies through into the product stage. When this R&D process is complete, the researchers can either move up the career ladder into management, or if they still have a technical bent, they can cycle back to the laboratories to work on the next research project.

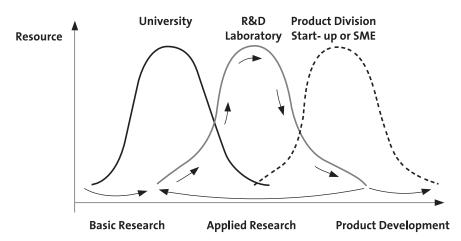
The above cycle of technology and product development is illustrated in *Figure 3*.

In the case of Australia, where there are currently no corporate champions similar to Uniphase or Ciena, there is a greater need for start-up companies to form, comprising researchers and technologies emerging from the Photonics CRC and other similar research activities. These start-ups need to develop the photonics technologies into products, thus moving Australia up into more profitable areas of the vertical integration food-chain. The financial and management models for such start-ups are outlined under Commercial Findings.

As an alternative to start-up companies, existing Australian SMEs can acquire the technologies developed under the Photonics CRC and similar projects. Such SMEs would normally have complementary products, capabilities and a business growth strategy that underpins the need for the new photonics technologies.

Based on the above commercialisation "ownership" issues identified by HP, it is important that both the technologies *and* the researchers are acquired by SMEs (this is generally a given for start-ups). In contrast to the US, the importance of "human capital" has in recent years, been under-valued by Australian companies, a situation that must be turnedaround if we are to stop losing our best Australian researchers and technologies to overseas corporations.

#### Figure 3. The New Career Cycle for R&D Professionals.



#### Improved CRC Funding Cycle

#### **Observation 13**

Early guarantee of next-round funding for successful CRCs provides further recognition and motivation to the key researchers to stay in Australia and follow their R&D career cycle through to technology commercialisation with a profitable outcome for Australia. Retention of the key researchers, whether in start-ups, SMEs, local multinationals or in the photonics research facilities, also provides a source of training and role models for new researchers being introduced into the CRC program.

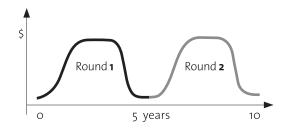
Discussions with photonics researchers who have left or are leaving Australia to work for US corporations, highlighted a deficiency in the Photonics CRC funding process that, along with the lack of local investment and industry funding, is contributing to the "brain-drain" of good researchers to corporations overseas.

Under the current CRC funding scheme, the key researchers are enthusiastic and accomplished in producing valuable technologies during the first 3-4 years of CRC funding. For the successful CRCs, such as the Photonics CRC, this results in a number of researchers moving-on (as they should) to form start-up companies (eg, INDX).

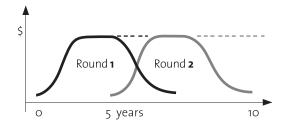
The flip-side to this success is that researchers who have not yet completed their technology developments are put under increased work-load and pressure due to the loss of skilled photonics resources (personnel and materials). Insufficient confidence in accessing future round(s) of CRC funding and associated industry funding prevents the successful researchers from being replaced with new Ph.D qualified talent. This current CRC funding cycle is shown in *Figure 4a*.

In the absence of any Photonics CRC or industry commitment to funding, remaining key researchers often leave prematurely to accept more secure and well paid jobs with a multinational's overseas research laboratories, product development facilities or overseas research institutions. This brain-drain process reduces the number of technologies that are full-developed and commercialised in Australia. To help reduce the brain-drain process, the Australian Government could allow early submissions and approvals for the next round of funding for CRCs that have demonstrated successful research outcomes during the first 3-4 years of the current round. This overlapping cycle of CRC funding is illustrated in *Figure 4b*. Of course, Government support alone is not enough to reduce the loss of experienced researchers. As outlined in the following Commercial Findings section, venture capital and industry investment play an even more important part in building a sustainable photonics industry that would attract our own as well as overseas researchers.

#### Figure 4. CRC Funding Cycles.



a. Current CRC Funding Cycle



b. Successful CRC Funding Cycle

#### **Incremental Technology & Product Improvements**

#### **Observation 14**

For the fast-moving communications technologies & products discussed, it is important that an incremental approach to technology & product development be employed. For example, only through incremental product developments by fast-moving start-ups or SMEs can rapid market changes be tracked and accommodated into the next product. This is in fact, one of the processes by which product life cycles are being shortened.

Discussions with Rob Newman at Atmosphere Networks highlighted that the QPSX MAN technology for which Australia is renowned had a 2.5 year product development cycle, which was far too long. Consequently, when the product was complete, the original market requirements on which it was based were no longer valid. Rob stated that these days, 50% of the original market requirements for any high-tech communications product are invalid after only 12 months.

In terms of technology development, Australia has a tradition of losing opportunities due to lack of commercialisation. The response to this is often to "leap-frog" the competition in the hope that we may get it right next time. This cycle of "technology leap-frog" and "commercial failure" is partly an outcome of the issues discussed above. Often the outcome is a one-off technology sale to an overseas corporation — a process that (as discussed in the Commercial Findings section), offers little more than a linear return on investment.

In contrast to the "leap-frog" approach, an incremental technology and product development approach with local commercialisation, offers the reward of early product sales, re-investment in upgraded technologies and products, and hence a compounded return on investment.

To stop the cycle of technology "leap-frog" and "commercialfailure", it is important that Australian researchers and product developers commercialise what exists now and grow more rapidly through profits from sales and reinvestment of profits in incremental technology and product improvements. As highlighted from discussions with HP Labs, the involvement of the photonics researchers in the product development process is key to a successful outcome.

# Commercial Findings

# **Commercial Findings**

## Use of the INDX Case Study

In order to encourage a free flow of dialogue on the important issue of commercialisation, a case study was presented by Phil Carmont which focussed on the recent fund raising and commercialisation experiences of an Australian photonics start-up company, INDX Pty Limited ("INDX"). The case study highlighted the challenges which faced INDX after it was spun off from the Australian Photonics CRC and the mixed reaction which its eventual sale to a US multinational had caused in Australia. Our host organisations were then encouraged to give their opinion on the INDX story and to share some of their own experiences and insights with regard to technology commercialisation.

The slide presentation which was used as an aid in presenting the INDX case study is included in Vol.3 of this report, however, an abridged version is as follows. INDX, the first of three companies to be spun-off from the Australian Photonics CRC, manufactured photonics components based on in-fibre processing, primarily for Wavelength Division Multiplexing (WDM) applications in long-haul, optical fibre telecommunications networks. The CRC had recognised that the rapidly growing WDM components market created an opportunity for companies such as INDX to fill technology gaps which traditional telecommunications equipment suppliers no longer had the resources or inclination to address. This situation was a reflection of a general state of flux in the telecommunications industry where the traditional roles of telecommunications carriers, equipment suppliers, and components manufacturers were (and still are) being redefined.

#### **Observation 15**

Whereas once the telecommunications carriers would maintain their own systems and networks, they have now become more focussed on value added services, such the provision of internet services and pay television. This trend has seen equipment suppliers increasingly take on the role of maintaining telecommunications systems and network equipment. This upwards migration in the telecommuni-cations food chain created a role for companies such as INDX to be niche providers of photonics components formerly manufactured by the equipment suppliers.

INDX performed the role of a niche components supplier very successfully. After commencing operations in October 1995 with a staff of ten (primarily Ph.Ds from the CRC and Masters graduates from Macquarie University); seed funding from the CRC of around A\$900,000 (which included the value of manufacturing equipment and salary support); and licenses from the CRC, INDX had achieved a roughly breakeven operating result in less than two years, sales growth of 260% per annum, and a projected annual rate of sales growth in excess of 100% for the next four years. This growth led to an inevitable working capital crisis. The CRC could not justify playing the role of a venture capitalist to INDX, however the company desperately needed funds to enable it to grow and meet market demand.

The CRC made the decision to seek a trade buyer for 49% of INDX. The purchase price of A\$2.5 million (which was to be left available to fund INDX's growth and not returned to the CRC), implied a value of approximately A\$5 million for 100% of the company. A trade buyer was seen as preferable to a venture capital investor(s) because of: INDX's pre-existing knowledge of likely bidders; the urgency of its funding requirement; and for market access — local venture capital funds consulted by INDX and the CRC were unfamiliar with the industry and could not move quickly enough.

Four trade buyers indicated an interest in INDX. This was later narrowed down to two serious bidders. A medium sized US multinational, Uniphase Inc., was ultimately chosen because of its good strategic fit, historical relationships between the personnel from both companies, and the preparedness of Uniphase to build its South East Asian manufacturing base in Australia. Significantly, there was no Australian company capable of buying and successfully integrating INDX into its operations. The other short-listed bidder was a company owned by UK interests. In the process of bedding down the purchase, it was realised that INDX would require significantly more than A\$2.5 million in new funding over the subsequent two years to be successful. Uniphase eventually negotiated to buy 100% of the company (for approximately A\$8 million) so that it could fully integrate INDX into the newly established operations of Uniphase Australia Pty Limited.

The discussion points drawn out of the case study included the following:

- Should it be seen as a negative development that a CRC spin-off company, developed with Australian public funding and Australian intellectual property and knowhow, was now owned 100% by foreign interests?
- In the circumstances, was there a better course of action available to the CRC?
- Because INDX established an early technological advantage in WDM components, equipment suppliers were prepared to buy from it despite the fact that it was a one product company with an uncertain future due to its lack of access to capital. Once INDX's competition caught up in technological terms, was it doomed to be a victim of its small size and limited product offering?
- Uniphase, which grew its sales by 55% to US\$107 million in 1997 and has been a stellar performer on the NASDAQ stock exchange, has successfully employed a strategy of growth through acquisitions - with INDX being one of its smaller purchases. Was it possible to grow an Australian photonics company of similar stature or are we inherently limited to trade sales to foreigners?

In reviewing the insights of our hosts, as well as our own reactions to what we observed over the course of the Mission, it became apparent that it was most appropriate to analyse our experiences in Japan and Europe separately to those in the US — such was the contrast in the approach of each group to the issue of technology commercialisation.

### Japan and Europe

Our visit to NEC offered little in terms of commercialisation insights relevant to Australian photonics companies. This was not entirely unexpected, given that the Central Research Laboratories are responsible for developing NEC's "day after tomorrow" technologies and not for developing strategies aimed at getting products to market. The highly structured "big corporation" approach of NEC also had little in common with the fragmented Australian photonics industry, characterised as it is by a lack of large corporate players.

#### **Observation 16**

In visiting British Telecom's Networks Research Laboratories in the UK, it was apparent that they too were grappling with many of the same issues facing Australian institutions like Telstra, the CSIRO and our Universities. Notwithstanding that BT continues to undertake significant levels of R&D with the stated intention of remaining an "informed purchaser", there is growing pressure for this publicly listed company to earn a commercial rate of return on these outlays.

Commercialisation of BT's technologies was already happening on a small scale through royalties on technology licenses. New ideas being contemplated by BT included the formation of spin-off companies, the seeding of BT developed technology within established companies (in return for equity), and the secondment of BT staff to established technology companies so as to build their entrepreneurial skills.

BT's senior research staff could provide no insight as to how small photonics start-ups in Australia could overcome the problems associated with being cash strapped, single product companies, particularly when no medium to large sized Australian company was capable of picking up smaller photonics enterprises, funding their growth, and successfully managing their ongoing operations. Selling INDX or companies like it for a profit seemed an acceptable result to BT.

#### Advantages and Disadvantages of Australian Technology Sales

Our visit to Cambridge University saw a continuation of the same line of argument with regard to INDX. Dr David Moore argued strongly that there was nothing wrong with selling our technology to foreign interests, or alternatively, buying their technology: after all, technology is just another commodity and if a profit is made on the sale, then it is a good deal for Australia. After some reflection, we remained of the review that although the CRC had acted prudently and sensibly with regard to INDX, the result can be suboptimal for the following reasons:

First, whereas the benefit of repeated re-investment of capital from start-up companies sold for a profit is roughly linear (eg. invest \$5M, sell for \$20M, re-invest \$10M and so on), ...

#### **Observation 17**

if ownership and manufacturing operations are retained locally, the company's expertise can build upon itself in a compounding way as sales grow and operations expand, producing balance of trade benefits for Australia and a much larger capital gain over time.

In support of the CRC decision, this sales growth scenario continues to apply due to the retention of INDX's manufacturing operations in Australia.

Secondly, ...

#### **Observation 18**

when an Australian technology company is sold to a foreign controller, access to that company's know-how and intellectual property can be lost to other local industry participants. This can result in expensive new technology acquisition and redesign costs for Australian industry.

The sale of a semiconductor plant at Homebush in Sydney (formerly owned by AWA), demonstrated how limiting this can be. The new owner, US company Quality Semiconductor International, was initially prepared to perform new chip design and manufacturing on a contract basis for Australian companies. Importantly, this was the only such resource available in Australia. However, as AWA and others were to learn to their detriment, when Quality Semiconductor's US management changed the business strategy for the Australian subsidiary, contract manufacturing services were withdrawn. In a larger country with an established IT industry, this would not have been a problem. In Australia, however, it meant that the local industry now had a reduced capability to develop sophisticated products for export markets and for import replacement. Additionally, local industry incurred the added expense of having the integrated circuits on which their export products depended, redesigned for offshore manufacture, or alternatively had to make last-buy purchases.

Thirdly, ...

#### **Observation 19**

access to valuable human capital can be lost when a local technology company is sold to a foreign acquirer. This human capital may be transferred overseas and employed furthering the growth aspirations of the foreign acquirer, rather than growing an Australian company capable of earning export income or replacing high tech imports.

The greater the number of quality people that leave in this way, the more diluted the pool of local commercial and scientific talent becomes. This in turn makes it increasingly difficult to create the next generation of start-up ventures. Ultimately, good people may return to Australia to establish new technology ventures, but this is a long term scenario and not the fast-tracked growth strategy which many argue Australia needs.

Following our thought-provoking discussions with David Moore at Cambridge University we were faced with a difficult question: how do we achieve critical mass in the Australian photonics industry in the absence of a local corporate champion? One thought was to investigate the level of cooperation between the eight Australian CRCs in the IT&T cluster, with a view to potentially creating critical mass via the Australian Government's own contribution. This was thought was tempered, however, by a realisation that direct government intervention has been shown historically to be a poor substitute for private sector investment.

#### Comparisons between Australia and Scandinavian Countries

Like NEC in Japan, Ericsson in Sweden is a very large company (accounting for 15% of Sweden's export income) and consequently the senior researchers from Ericsson's Photonics Research Laboratories did not have a great appreciation of the issues facing start-up companies such as INDX. We posed a question to Ericsson that we had often heard asked by average Australians. Why was it that Australia, with a population roughly twice as large as Sweden's or Finland's, had not produced a company of the stature of Ericsson or a Nokia? In reply, Ericsson pointed out that:

- Both Ericsson and Nokia were companies with over 110 years of operating history and their current success had not been achieved overnight; and
- Both companies collaborated with their respective government owned tele-communications utilities, and with each other, to develop Scandinavia's world leading mobile telecommunications capability. Not only was a substantial amount of R&D and project risk directly subsidised by the governments of both countries, but there was also a ready made and financially dependable consumer in the form of each of the government owned telecommunications carriers.

This reply reinforced two difficulties for Australia:

First,...

#### Observation 20

it is a relatively young country which is trying (as it must) to keep up with or outperform nations who have had a significantly longer period of time to understand their markets and grow mature companies to critical mass.

Secondly,...

#### **Observation 21**

in a country with a small population, it is very rare for a company to succeed on a global scale without significant local support in some form.

Ericsson's reply also reminded us of an earlier thought we had had after visiting BT. Since Telstra is no longer a government owned entity, the fundamental research once performed by Telstra Research Laboratories (TRL) may no longer be undertaken by them. Consequently,....

#### Observation 22

the public sector's direct contribution to R&D in telecommunications now takes place primarily through the CRCs in the IT&T cluster. It is therefore essential that these CRCs act in a coordinated way to achieve maximum critical mass. Fortunately, the combined output of these CRCs should be even more valuable to Australia than the work formerly performed by TRL, since the technology can be made more accessible to Australia's SMEs.

#### Japan and Europe - Conclusions

Although our period of observation in Japan and Europe was very brief, we did not see any clear evidence of a developed skill in turning R&D and intellectual property into successful commercial products and spin-off ventures. Large and successful companies like NEC and Ericsson were demonstrative of a model which was not highly transferable to the Australian context because they had achieved critical mass through a combination of government subsidy and their close proximity to large consumer markets.

The researchers we met seemed to posses very little sense of an ability to grow a small, technology based enterprise into a large one. Trade sales to larger, more established companies seemed an inevitable and acceptable result. Our own instincts told us that there should be a better way — it just wasn't obvious yet.

### **United States of America**

Two of the three weeks available for the Mission were spent in the US. Not all visits were of equal importance in terms of insights for commercialisation, so only the more significant sites have been highlighted below.

Our visit to Lucent's renowned Bell Laboratories in Murray Hill was well timed. The Director of Lucent's Photonics Laboratories, Alastair Glass, had just returned from a trip to Australia and was very enthusiastic about our photonics capabilities. His personal view was that Australia was unwise to sell INDX because such companies were necessary to build a local photonics industry. Having said this, Alastair did not have an answer for how we could fund the growth of such companies in the absence of a well developed venture capital market or a Uniphase style of company in Australia which was capable of successfully consolidating smaller photonics companies and funding their growth. Note that the recent acquisition of JNA by Lucent indicates that the internal views of large corporations are not necessarily consistent.

Alastair's view of government assistance was that it shouldn't be directed at specific companies, but rather it should be focused on providing infrastructure and an economic/regulatory environment which is conducive to the growth of corporate activity generally. He claimed that this had been part of the success of Silicon Valley.

Alistair suggested we study the short (but very successful) history of Ciena to see how a start-up can grow to achieve critical mass very rapidly. He had been amazed by Ciena's success and recalled meeting with them (not all that long ago) when they only had fourteen employees. He did point out however, that the close relationship between Ciena and the large US telecommunications company, Sprint, was a significant contributor to their success.

#### Growth through Acquisition and Licensing Strategy

Alastair did not see any reason why Australia could not develop a Ciena style success story. He (like David Moore at Cambridge University) also highlighted the following strategy:

#### **Observation 23**

There is merit in the idea of Australia purchasing or licencing-in technology where it has knowledge gaps. It is common practice for companies like Ciena and Uniphase to purchase or licence technology rather than develop it in-house. An attractive aspect of having large local players grow in this way is that they tend to drag along many smaller companies with their momentum. These small companies then become medium sized companies over time. Again, the obvious missing link for Australia is such an Australian corporate champion in the photonics field.

Galileo, a medium sized optoelectronics company which we visited in Massachusetts, held useful parallels for Australia, only on a smaller, corporate scale. The company had once been very tied to the idea of being a large, local community employer. Consequently, whenever Galileo acquired a new business it would be relocated to the company's Sturbridge facility. This view has now been jettisoned, with newly acquired facilities owned in Montreal, Florida, Berlin, and New Hampshire. The trigger for Galileo's changed world view was the loss of a single contract (supplying high-speed copier components to Xerox) which cut the company's revenues roughly in half overnight, from US\$38 million to US\$19 million, and saw its share price plummet from US\$22 to US\$4. Fortunately Galileo had zero debt and US\$19 million in cash reserves which have allowed it to acquire multiple businesses over the last eighteen months, rebuilding its sales and lifting its share price back above \$15.

It became important for Galileo not to be blinkered about where the company's head office was situated or how many jobs could be created for the residents of Sturbridge. Galileo's management saw a parallel for Australia,....

#### **Observation 24**

Australia should not be provincial with respect to foreign ownership. The single most important issue is to make sure the country remains (or becomes) a genuine participant in the communications revolution which is sweeping the world. The purchase of INDX should be seen as a positive sign of the growth of a world class photonics capability in Australia and that the sale to a US company is not a backwards step.

Galileo also believed that a key ingredient for success in the photonics industry lay in being an early entrant into markets created by new technologies. This made sense in terms of the INDX experience — because of its early entry into the WDM components market, INDX was able to succeed in spite of its limited product offering and its lack of financial backing. Galileo hoped to gain a similar early advantage in the market for their new fluoride optical amplifiers. They saw it as critical to be in the market first because, given a choice, companies would choose to deal with established names like Ciena, from whom they probably bought most of their other WDM components.

Whilst in the San Francisco Bay area, we were fortunate to catch up briefly with Milton Chang. Milton is a well known US photonics industry entrepreneur. An engineer by training, he held senior management positions in industry before becoming involved in a series of start-up ventures (almost exclusively in the photonics field), all of which have grown into successful enterprises. New Focus is one example, of which he is Chairman. Milton was also one of the founders of Uniphase and is therefore familiar with its recent acquisition of INDX.

#### Observation 25

Milton Chang believed INDX was a real success story for Australia in that it demonstrated the quality of our photonics technologies and legitimised us on the world stage. Uniphase is currently one of the darlings of the photonics industry and it was a big compliment that they were prepared to fund a new Australian operation on the strength of the INDX acquisition.

Interestingly, Milton saw Ciena as a "false god" in terms of being the sort of model that Australian start-ups should be trying to emulate. To an extent, he believed that Ciena had been in the right place at the right time and it had benefited enormously from having Sprint as its development partner. These are not circumstances applicable to most start-ups.

#### **Government Infrastructure Strategies**

Milton thought that government intervention to foster the growth of Australia's technology sector (eg. by limiting foreign ownership of CRC spin-off companies) would be a negative development. Milton expressed the following view,...

#### **Observation 26**

if assistance is to be provided by a government, it should come in the form of provision of infrastructure only. For example, Silicon Valley's success was very much a result of the lack of regulatory intervention and the existence of a free flow of information and ideas. However, even if the economic environment was perfectly conducive, a real critical mass in the Australian photonics industry would still probably take about 10 years to develop. This same viewpoint was expressed by researchers at Ericsson.

Milton was of the view that a country's R&D should be very industry focused and he liked the theory behind the CRC program. The difficult issue, he thought, was getting academics to switch onto product focussed R&D when their whole reward system was geared to the generation of technical papers. Whilst in San Francisco, we also interviewed (by telephone link-up) John Dexheimer from the New York office of technology investment bank, CE Unterberg Towbin.

John has a long history of involvement with photonics companies and was involved in taking Uniphase public in the US. Approximately 80% of John's work in the photonics field now relates to private equity investments, some quite early stage. John explained that he was presently involved in a spin-off company, backed by a Swedish consortium, which was developing tuneable lasers for WDM tests and back-up systems.

In terms of commercialisation insights, John pointed to the success of the so called "Israeli model". A large number of communications and software companies, with strong technology but weak management, had successfully raised money in the US capital markets by installing resident US CEO's and having an established US sales and marketing presence. Because the time zones are more conducive, European sales and marketing operations often stayed in Israel. Given that the US is the major market for software and communications products, it made sense for the company's sales and marketing personnel to remain close to their major buyers.

Coincidentally, after we had returned to Australia, the Chairman of the Israeli Venture Capital Association, Eliezer Manor, spoke at Sydney venture capital conference. Eliezer verified the success of the Israeli model, explaining that in just 6-7 years, the number of venture capital funds in Israel had grown from 1 to 81. Like Australia, Israel's local market was too small to grow world class companies. Rather than being threatened by the prospect of US interests acquiring Israeli technology companies, this was part of the accepted corporate life cycle - be it though a trade sale to a US company or a NASDAQ listing. Listing on a local stock exchange was rarely contemplated. In summary, it seemed that....

#### **Observation 27**

the Israeli Government were comfortable with the view that technology is a commodity for sale to the highest bidder. Because the Israelis had been able to sell their technology enterprises to US interests with such regularity, it had become part of a virtuous cycle for their domestic economy.

#### Venture Capital Funding Strategy

One of our last US visits was to Rob Newman, CEO of Atmosphere Networks Inc, a spin-off company of the CRC for Broadband Networking and Telecommunications in Perth. Atmosphere Networks is significant in that it employed the VC funding model to fund its growth and development, whereas INDX gave up on venture capital funding and sought a trade-buyer. Rob Newman's involvement in Atmosphere Networks had little to do with any direct role in the CRC, but rather was a result of a fortunate combination of circumstances.

Rob had returned to his home city of Perth for a one month sabbatical after leaving a senior position with the US networking company, Bay Networks. Tony Cantoni and Gary Pennefather, both from the Broadband CRC, had put together the basic business plan for Atmosphere Networks as a spin-off proposal and were using the services of John Poynten, a well-known Perth stockbroking identity, to seek funds for commercialisation. They spent six months trying to drum up local VC interest, but the Australian market had considerable difficulty understanding the company's potential. Australian Mutual Providence were keen to play a role but the \$1-2 million investment was too small for them.

Rob then introduced the business plan to a US VC firm where he was temporarily positioned as an entrepreneur in residence. The proposal was introduced in February 1997 and two VC funds, Benchmark Capital and Institutional Venture Partners, made their investment in June that year.

#### **Observation 28**

Atmosphere Networks was attractive to the VC investors for three reasons: it had a differentiated technology; a proven management team; and a rapid growth opportunity. Atmosphere Networks was incorporated in the US and this company purchased the Australian R&D operation.

After the first round of financing, the VC's held 40% equity (20% each), 10% equity was held by the CRC, and management and staff held the remaining 50%. The 10% equity allocation to the CRC proved difficult to negotiate with the VCs, but they were finally persuaded that this allocation was fair given that the CRC contributed valuable technology which Atmosphere Networks would have otherwise had to pay for. The 50% equity allocation to staff was seen as necessary to provide a reserve of employee stock options to attract top talent in the very competitive Silicon Valley employment market.

On the second round of financing, an additional 20% of equity was granted to new VC investors. This brought total VC funding to US\$17million. The initial VC investors also topped up their investment in this round so as to maintain their respective 20% investment shares. This has left staff with roughly 40% equity and the CRC with an 8% interest.

Operationally, Atmosphere Networks is a US company with an Australian development group. The company employs 37 people, 18 in Australia and 19 in the US. The plan is to keep the Australian engineering operation basically intact and rapidly grow the US sales and marketing team.

Atmosphere Networks plans to take up a third round of private financing before seeking a public listing. At the next round, an additional 10-15% of equity will be sold and the investor is likely to be a corporate, both because of the higher valuation multiple obtainable from corporate investors and their importance in providing strategic partnering relationships. Strategic corporate investors provide important distribution channels for the company's products and also introduce the prospect of an exit by way of a trade sale, although this usually is at a discount to the potential public market valuation.

When discussing the INDX experience and getting Rob Newman's view of commercialisation models, he was of the opinion that,...

#### **Observation 29**

even in the telecommunications market, it was possible to be a one product company and be successful. For a company such as INDX to grow and succeed without being acquired by a larger company, it is necessary to have a symbiotic relationship with an established market player and to have access to venture capital funding in the early growth phase of the company.

One such example was a company MMC which has been VC funded by Institutional Venture Partners (Jeff Yang). This company has a very close relationship with Cisco, providing a single chip which is a vital part of a US\$500 million product market for Cisco. MMC (NASDAQ symbol

"MCN") commenced operations five years ago with a handful of people performing contract development work for larger companies. Today it is a successful NASDAQ listed company, still producing a single component. In retrospect, Uniphase may also have been able to provide this sort of partnering relationship for INDX but the missing link was the availability of venture capital funding at the critical moment in INDX's development.

An observation made by Rob with respect to growing viable companies in the telecommunications market, was that, ....

#### **Observation 30**

it is difficult to establish an appropriate sales and marketing team out of Australia. By hiring US locals (with the attraction of stock options) it was possible for Atmosphere Networks to employ people who already had valuable connections with most of the important buying groups in the US.

The US is by far the largest market for Atmosphere Networks' products, so a successful US sales and marketing team is vital. Rob did not believe that it was possible to succeed by having another company distribute your products in return for a royalty payment because the royalty stream was invariably never enough to fund the high product development costs of a start-up company.

#### **United States - Conclusions**

In reviewing our US experiences, there was one very obvious feature which differentiated this country and gave it the ability to produce "overnight" successes stories such as Ciena — the existence of a highly developed capital market. From the level of the venture capitalist through to the investment banks, executives with access to funds understand technology investment and there is a well understood formula for commercialising intellectual property and making money.

#### **Observation 31**

There are many factors which have contributed to the success of US technology companies, such as having an abundance of potential corporate partners and having access to a large domestic consumer market. However, with the general trend towards globalisation, and our proximity to Asian and China markets, these factors are becoming relatively less important for Australia. What Australian technology start-ups and SMEs need is venture capital money and good advice from people who have traveled the road to commercialisation many times before.

If we are looking for a benefit to Australia through photonics, the Atmosphere Networks model has some attractions, but it too is not ideal. If the spin-off is a success, the CRC's equity stake will become very valuable, however the lions share of financial benefits will go to the US investors and US based senior management. Also, Atmosphere Networks' manufacturing function is being performed by another US company. In this respect, INDX is actually a better model because Uniphase Australia is building a manufacturing base in Australia.

Given the above, the optimum model for an Australian photonics start-up would appear to include the following characteristics:

- VC funded (preferably from local institutions)
- Established corporate partner (not necessarily Australian)
- Australian R&D and manufacturing base
- US based sales, marketing and senior management

In INDX and Atmosphere Networks, we see some, but not all of these characteristics. If Milton Chang's prediction is correct, and provided that the Australian Government provides the necessary infra-structure and a conducive legal, regulatory, and tax framework, our relatively young technology industry should evolve over the next decade and gain critical mass. Ideally, more and more start-ups will posses more of the above characteristics. There is a clear model and precedent in the US for what we have to do to succeed in the commercialisation of technology. There would appear to be little downside in playing follow the leader.

#### **Observation 32**

In conclusion to the INDX story, there was no shortage of trade buyers, so arguably there was potential for a symbiotic relationship to be established with a large corporate partner (such as Uniphase or Galileo) once INDX had secured its ongoing financial viability. Such a partner would have provided INDX with access to the necessary distribution channels overseas. Unfortunately, due to lack of VC funding, this didn't happen, so the Uniphase acquisition was the best outcome under the circumstances. Notes:

Notes:

Notes: